IS: 884 - 1985 (Reaffirmed 2005)

Indian Standard

REAFFIRMED

2010

SPECIFICATION FOR FIRST-AID HOSE-REEL FOR FIRE FIGHTING

(First Revision)

First Reprint JUNE 2008 (Including Amendment No. 1 & 2)

UDC 614.843.6

© Copyright 1985

BUREAU OF INDIAN STANDARDS MANAK BHAVAN, 9 BAHADUR SHAH ZAFAR MARG NEW DELHI 110002

December 1985

AMENDMENT NO. 3 DECEMBER 2008 TO IS 884 : 1985 SPECIFICATION FOR FIRST-AID

HOSE-REEL FOR FIRE FIGHTING

(First Revision)

[Page 4, clause 2.1(g)] — Substitute 'shut' for 'shutt'.

(Page 7, clause 5.3.1):

a) In the title substitute 'Impact Resistance Test (Strength Test)' for 'Impact Test'.

b) Insert the following after first sentence:

'The length of the steel bridge shall be such that it extends by at least 10 mm on either side of the two round plates when kept on them. The steel bridge shall have two numbers of suitable parallel grooves, say 10 mm wide and 5 mm deep to ensure that the bridge shall not slip and fall down during the conduct of Impact resistance test.'

c) Substitute '5.4.1' for '5.2.1' in line 6.

d) Insert the following before last sentence:

'As a result of single impact due to free fall of 25 kg mass from a height of 300 mm the reel shall not get deformed and the distance between the parallel round plates shall not change.'

(Page 7, clause 5.3.2):

.

a) In the title, substitute 'Load Resistance Test' for 'Load Test'.

b) Substitute the following for the existing first sentence:

'A mass of 80 kg is suspended using steel wire ropes on the top edge of front round plate (with clamps) constituting one side of the hose reel.'

c) Substitute '5.4.1' for '5.2.1' in line 4.

Amend No. 3 to IS 884 : 1985

(*Page 7, clause 5.4.1, line 2*) — Substitute ' 0.7 ± 0.01 MPa' for ' 7 ± 0.1 bar'.

(Page 7, clause 5.4.1) — Add the following new clauses:

'5.5 Swinging — In case of Type A Hose Reel swivel joint(s) shall be incorporated in the construction to enable the users to swing the hose reel by 180 degrees while pulling the hose in either direction.

5.6 Reel Action — In case of both Type A and Type B hose reels it shall be possible to easily and smoothly unwind the hose by pulling the hose end having nozzle fitted to it. Also it shall be easy to wind up the hose when done with.'

(*Page 7, clause 6*) — Add the following new clauses and renumber the existing clauses:

'6 WORKMANSHIP — The construction of the hose reel shall be such that there shall be no sharp end jagged edges or surface, etc, so as to cause physical injury to the personnel handling the hose reel.

7 **PAINTING** — All the internal and external surface of the ferrous components of the hose reel shall be coated with epoxy polyester powder to 50 μ , *Min* thickness to protect it against rusting. The colour of the powder coating shall be fire red conforming to Shade No. 536 or 538 of IS 5.'

(*Page 8, Fig. 3, Captions*) — Substitute 'DETAIL OF IMPACT REISTANCE TEST ON TYPE A HOSE REEL' for 'DETAIL OF IMPACT TEST'.

(*Page* 9, *Fig.* 4, *Captions*) — Substitute 'DETAIL OF LOAD RESISTANCE TEST ON TYPE A HOSE REEL' for 'DETAIL OF LOAD TEST'.

(CED 22)

AMENDMENT NO. 2 MAY 2006 TO

IS 884 : 1985 SPECIFICATION FOR FIRST-AID HOSE-REEL FOR FIRE FIGHTING

(First Revision)

[*Page* 4, *clause* 3.1, *Table* 1, *Sl No.* (v)] — Substitute the following for the existing:

(3) (4)

v) Hose reel tubing: a) Rubber IS 444 :1987 b) Thermoplastic hoses IS 12585 : 1988§§

||Specification for general purpose rubber water hose (fourth revision).

§§Specification for thermoplastic hoses (textile reinforced) for water --- General purpose.

2007/518 101--1

AMENDMENT NO. 1 JULY 1987

TO

IS:884-1985 SPECIFICATION FOR FIRST-AID HOSE-REEL FOR FIRE FIGHTING

(First Revision)

(Page 4, Table 1, col 3 and 4) - Add the following matter under col 3 and 4:

51

Sl No.	Material	Conforming to Indian Standard
(1)	(2)	(3)
i)	Mild steel sheet Aluminium sheet	IS:513-1973+ IS:737-1974 †
ii)	Aluminium alloy Mild steel sheet	A-8 WP of IS:617-1975* IS:513-1973+
iii)	Cast Iron	IS:210-1978§§

'§§Specification for grey iron castings (third revision)'

(Page 7, clauses 5.2 and 5.2.1) - Substitute the following for the existing clauses:

'5.2 <u>Resistance to Leakage</u> - The complete assembly shall be capable of withstanding the hydrostatic pressure test of 21 kgf/cm² for 5 min.' (Page 7, clause 5.4) - Add the following sentence at the end of the existing clause:

2

'This shall be a type test'.

Indian Standard

SPECIFICATION FOR FIRST-AID HOSE-REEL FOR FIRE FIGHTING

(*First Revision*)

Fire Fighting Sectional Committee, BDC 22

Chairman 7 -

Representing Gujarat Electricity Board, Vadodara

SHRI G. B. MENON Members

SHRI A. N. AHLUWALIA

SHRI B. R. MEHTA (Alternate) SHRI S. R. BANSAL

SHRI B. L. CHAUDHRY SHRI B. K. SIPPY (Alternate) SHRI K. K. DAS GUPTA

DEPUTY INSPECTOR GENERAL (RPSF)

ASSISTANT SECURITY OFFICER (FIRE), NORTHERN RAILWAY (Alternate)

SHRI V. P. DEWAN Min LT-COL V. R. HANAHATI (Alternate) SHRI S. K. DHERI MU

SHEI R. K. BHARDWAJ (Alternate) SHEI R. R. DHOBLEY B DIRECTOR

DEPUTY DIRECTOR (Alternate) DIRECTOR GENERAL OF FIRE SERVICES DEFUTY DIRECTOR (FIRE SERVICES) (Alternate)

161 815/2008

The Institution of Fire Engineers (India), New Delhi

Steel Authority of India (Bokaro Steel Plant), Bokaro Steel City

Oil and Natural Gas Commission, Dehra Dun

West Bengal Fire Services, Government of West Bengal, Calcutta

Ministry of Railways

Ministry of Defence (DGI)

Municipal Corporation of Delhi (Delhi Fire Service), Delhi

Bhabha Atomic Research Centre, Bombay Home Department (Fire Service), Government of Tamil Nadu, Madras

FIRE Home (Police) Department, Government of Andhra Pradesh, Hyderabad

(Continued on page 2)

Copyright 1985

BUREAU OF INDIAN STANDARDS

This publication is protected under the *Indian Copyright Act* (XIV of 1957) and reproduction in whole or in part by any means except with written permission of the publisher shall be deemed to be an infringement of copyright under the said Act. (Continued from page 1)

Members

FIRE ADVISER SHRI A. K. GUPTA

SHRI J. S. JAMSHEDJI

SHRI C. GHANARAJ (Alternate) SHRI P. KHANNA SHRI S. N. KUNDU MANAGING DIRECTOR

TEOHNICAL EXECUTIVE (Alternate) BRIG S. A. MOHILE M SHEI A. K. SURI (Alternate) SHEI M. MUKHERJI St

SHRI C. D. SHARMA (Alternate) SHRI V. B. NIKAM

SHRI P. N. PANCHAL

SHRI P. H. SETHNA K. SHRI N. T. PANJWANI (Alternate) SHRI R. C. SHARMA DI

SHRI D. S. NARESH (Alternate) SHRI D. K. SIRKAR SHRI CHANDRAKANT M. SHAH SHRI M. H. SHAH (Alternate) SHRI J. V. SHAH SHRI B. J. SHAH (Alternate) SHRI TARIT SUR SHRI SUSHIL KUMAR

SHRI J. N. VAKIL SHRI K. RAVI (Alternate) SHRI S. VENKASWAMY SHRI B. V. WAGLE

SHRI V. H. MADKAIKAR (Alternate) SHRI G. RAMAN, Director (Civ Engg)

Representing

Ministry of Home Affairs Central Building Research In

Central Building Research Institute (CSIR), Roorkee

Steelage Industries Limited (Minimax Division), Bombay

Jaya Shree Textiles and Industries, Rishra Fire and Safety Appliances Co, Calcutta Avon Services (Production & Agencies) Pvt Ltd, Bombay

Ministry of Defence (R & D)

Steel Authority of India Ltd (Rourkela Steel Plant), Rourkela

Municipal Corporation of Greater Bombay (Bombay Fire Brigade), Bombay

Central Industrial Security Force (Ministry of Home Affairs), New Delhi

Kooverji Devshi and Co (P) Ltd, Bombay

Directorate General of Supplies and Disposals, New Delhi

Synthetics and Chemicals Ltd, Bareilly Zenith Fire Services, Bombay

Newage Industries, Surendranagar (Gujarat)

Surex Production and Sales (P) Ltd, Calcutta Directorate General of Technical Development, New Delhi

Tariff Advisory Committee, Bombay

Directorate General of Civil Aviation, New Delhi Urban Development, Public Health and Housing Department, Government of Maharashtra, Bombay

lternate) Director General, ISI (Ex-officio Member)

Secretary SHRI K. M. MATHUR Joint Director (Civ Engg), ISI

in a complexit of a frequence of 2 and a complexit of the second s

(Continued on page 10)

Indian Standard

SPECIFICATION FOR FIRST-AID HOSE-REEL FOR FIRE FIGHTING

(First Revision)

0. FOREWORD

0.1 This Indian Standard (First Revision) was adopted by the Indian Standards Institution on 16 May 1985, after the draft finalized by the Fire Fighting Sectional Committee had been approved by the Civil Engineering Division Council.

0.2 Hose-reels are recommended for use in fixed installations for various premises and also as an equipment to the fire engines. It is an equipment consisting of the reel, water inlet pipe, shut off nozzle, stop valve with hose reel tubing and provide a most effective fire fighting facility. This standard was first published in 1969. This revision has been prepared so as to cover hose reel in addition to fixed installations for the use in the fire engine besides making the requirements specific and up to date.

0.3 For the purpose of deciding whether a particular requirement of this standard is complied with, the final value, observed or calculated expressing the result of a test or analysis, shall be rounded off in accordance with IS: 2-1960*. The number of significant places retained in the rounded off value should be the same as that of the specified value in this standard.

1. SCOPE

1.1 This standard lays down the requirements for materials, constructional details and tests for first-aid hose reels intended for installation in buildings and for mounting on fire engine.

2. GENERAL

2.1 The hose reel shall consist of following components:

- a) Hub,
- b) Two sides,

*Rules for rounding off numerical values (revised).

3

IS: 884 - 1985

- c) Swivel joint,
- d) Pipe with fitting.
- e) Wall 'bracket,
- f) Hose reel.
- g) Nozzle with shutt off arrangement, and
- h) Stop valve.

3. MATERIALS

3.1 The details of materials for the various components are given in Table 1.

		TABLE 1 DETAILS OF MATERIALS FOR VARIOUS COMPONENTS OF HOSE REEL			
SL No.	COMPONENTS	MATERIAL	CONFORMING TO INDIAN STANDARD		
(1)	(2)	(3)	(4)		
i)	Hub	Aluminium alloy	A-8 WP of IS: 617-1975*		
ii)	Sides	Mild steel sheet Aluminium sheet	IS:513-1973† IS:737-1974‡		
iii)	Wall bracket	Mild steel	IS: 513-1973+		
iv)	Swivel joint	Leaded tin bronze	Grade LTB-2 of IS : 318- 1981§		
v)	Hose reel tubing	Rubber	IS : 444-1980		
vi)	Nozzle with branch pipe and coupling		IS:8090-1976¶		
vii)	Stop valve		IS: 778-1979**		
viii)	Pipe with fitting	Steel.	IS: 1239 (Part 1)- 1979††		
			IS: 1239 (Part 2)- 1969‡‡		

*Specification for aluminium and aluminium alloy ingots and castings for general engineering purposes (second revision).

*Specification for cold rolled carbon steel sheets (second revision).

[†]Specification for wrought aluminium and aluminium alloys, sheet and strip (for general engineering purposes) (second revision).

Specification for leaded tin bronze ingots and castings (second revision). Specification for rubber water hose (third revision).

"Specification for coupling, branch pipe, nozzle used in hose reel tubing for fire fighting.

**Specification for copper alloy gate, globe and check valves for water works purposes (third revision).

†Specification for mild steel tubes, tubulars and other wrought steel fittings : Part 1-1979 Mild steel tubes (fourth revision).

‡\$ Specification for mild steel tubes, tubulars and other wrought steel fittings : Part 2-1969 Mild steel tubulars and other wrought steel pipe fittings (second revision).

4. TYPES

4.1 The reel shall be made in two types as below :

Type A — Swinging (180°) wall mounting type (see Fig. 1).

Type B — Horizontal type used for installation on fire engines (see Fig. 2).

4

5. REQUIREMENT

5.1 The essential dimensions of the two types are given in Fig. 1 and 2. It shall be designed so as to comply with the requirements given in 5.2 to 5.4.

5.2 Resistance to Leakage — The complete assembly shall be capable of operating at 10 bar maximum working pressure without leakage, when tested in accordance with 5.2.1.

5.2.1 Connect the hose reel to a water supply at a pressure of 10 bar and with the hose fully wound into the drum. Close the nozzle for 5 min, subjecting the reel to a pressure of 10 bar. Unwind the hose completely, maintaining the pressure of 10 bar for a further 5 min.

5.3 Strength

5.3.1 Impact Test — Rest a steel bridge 100×25 mm cross-section centrally across the two reel side plates vertically above the centre line of the spindle. Mount a steel cylindrical hammer of 25 kg mass and with flat faces in guides above the steel bridge so that it falls freely through a height of 300 mm to strike the steel bridge midspan between the two plates. After a single impact, test the reel in accordance with 5.2.1. The arrangement of the impact test is shown in Fig. 3. This shall be a type test.

5.3.2 Load Test — Suspend a mass of 80 kg from the spindle in case of Type A reels and from the point midway between the supports, in case of Type B. Remove the mass after 72 h and test the reel in accordance with 5.2.1. The arrangement of the load test is shown in Fig. 4. This shall be a type test.

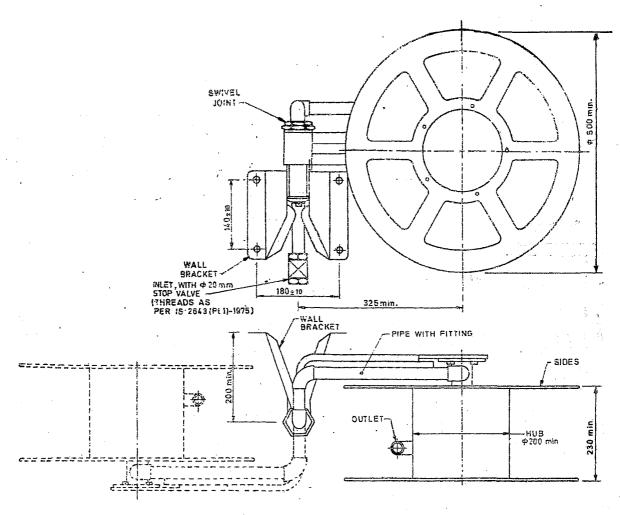
5.4 Range and Water Flow Rate — When tested in accordance with 5.4.1, the water flow rate shall be not less than 24 l/min and the range of the jet shall be not less than 6 m.

5.4.1 Range and Water Flow Test — Measure the range and water flow rate of the reel at inlet pressure of 7 ± 0.1 bar. The range is the distance from the nozzle to the point on the ground beyond which 50 percent of the discharge falls. Measure the range with the nozzle 1 m above floor level at an angle of elevation to give maximum range.

6. MARKING

6.1 Each first-aid hose-reel shall be clearly and permanently marked with the following information:

- a) Manufacturer's Name or trade-mark,
- b) Year of manufacture, and
- c) Type of reel.



All dimensions in millimetres. FIG. 1 HOSE REEL SWINGING TYPE IS 884 - 1985

Ch.

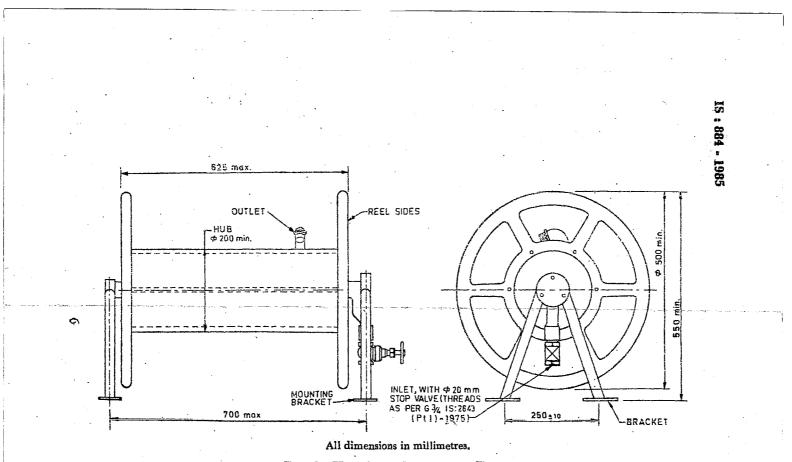


FIG. 2 HOSE REEL HORIZONTAL TYPE

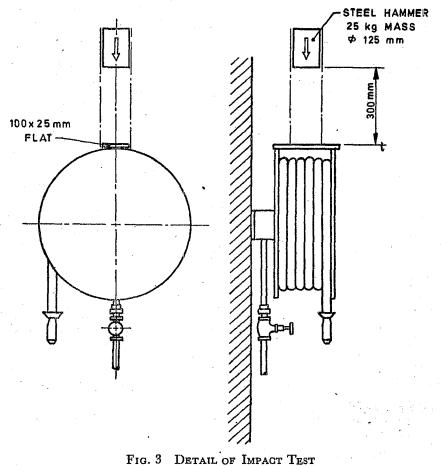
IS: 884 - 1985

6.1.1 The product may also be marked with Standard Mark.

6.1.2 The use of the Standard Mark is governed by the provisions of the Bureau of Indian Standards Act, 1986 and the Rules and Regulations made thereunder. The details of conditions under which the licence for the use of Standard Mark may be granted to manufactures or producers may be obtained from the Bureau of Indian Standards.

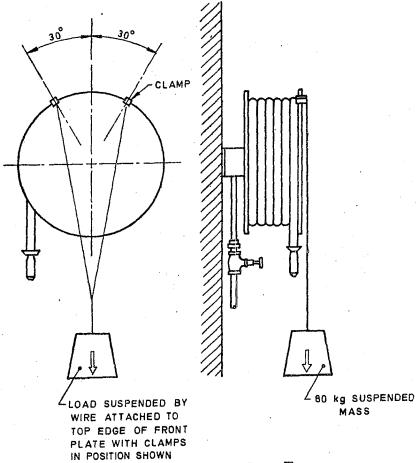
7. CRITERIA FOR CONFORMITY

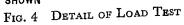
7.1 Each equipment shall be checked for the requirement given in this standard.



8

1S : 884 - 1985





(Continued from page 2)

Water Fittings for Fire Fighting Purpose Subcommittee, BDC 22:1

Convener Representing SHRI V. P. DEWAN Ministry of Defence (DGI) Members LT-COL V. R. BANAHATI (Alternate to Shri V. P. Dewan) SHRI J. K. CHAKRABORTY Tariff Advisory Committee, Bombay SHRI V. KHURANA (Alternate) CHIEF FIRE OFFICER Municipal Corporation of Delhi (Delhi Fire Service), Delhi SHRI R. K. BHARDWAJ (Alternate) Ministry of Home Affairs FIRE ADVISER SHRI H. S. GAHLAUT The Institution of Fire Engineers (India), New Delhi SHRI T. L. VERMA (Alternate) HYDRAULIC ENGINEER Corporation of Greater Bombay Municipal (Bombay Fire Service), Bombay SHRI V. B. NIKAM (Alternate) Jaya Shree Textiles and Industries, Rishra Mather & Platt Ltd, Bombay Shri P. Khanna SHRI M. R. KAMAT Ministry of Defence (R & D) BRIG S. A. MOHILE SHRI A. K. SURI (Alternate) Engineers India Ltd, New Delhi SHRI H. V. RAO SHRI K. V. BHARDWAJ (Alternate) SHRIJ. V. SHAH Newage Industries, Surendranagar (Gujarat) SHRI B. J. SHAH (Alternate) SHRI J. R. SHAH Laxmi Sprinklers, Bombay SHRI H. J. NEGANDHI (Alternate) Kooverji Devshi & Co Pvt Ltd, Bombay SHRI P. H. SETHNA SHRI N. T. PANJWANI (Alternate)

10

MGIPF-161 Deptt. of BIS/2008-100 Books.

BUREAU OF INDIAN STANDARDS

Headquarters: Manak Bhavan, 9 Bahadur Shah Zafar Marg, NEW DELHI 110002 Telephones: 23230131, 23233375, 23239402 Fax: 91+011 23239399, 23239382 E - Mail : info@bis.org.in website : http://www.bis.org.in Telephone Central Laboratory: Plot No. 20/9, Site IV. Sahibabad Industrial Area, SAHIBABAD 201010 277 0032 Regional Offices: Central : Manak Bhavan, 9 Bahadur Shah Zafar Marg, NEW DELHI 110002 23237617 *Eastern: 1/14 CIT Scheme VII M, V.I.P. Road, Kankurgachi, KOLKATA 700054 2337 8662 Northern: SCO 335-336, Sector 34-A, CHANDIGARH 160022 260 9285 Southern : C.I.T. Campus, IV Cross Road, CHENNAI 600113 2254 1984 †Western: Manakalava, E9, MIDC, Behind Marol Telephone Exchange, 2832 9295 Andheri (East), MUMBAI 400093 Branch Offices: 'Pushpak', Nurmohamed Shaikh Marg, Khanpur, AHMEDABAD 380001 560 1348 Peenva Industrial Area, 1st Stage, Bangalore-Tumkur Road, BANGALORE 839 4955 Commercial-cum-Office Complex, Opp. Dushera Maidan, Arera Colony, 242 3452 Bittan Market, BHOPAL 462016 62-63, Ganga Nagar, Unit VI, BHUBANESHWAR 751001 240 3139 5th Floor, Kovai Towers, 44 Bala Sundaram Road, COIMBATORE 641018 221 0141 SCO 21, Sector 12, Faridabad 121007 229 2175 Savitri Complex, 116 G.T. Road, GHAZIABAD 201001 286 1498 53/5 Ward No. 29, R.G. Barua Road, 5th By-lane, Apurba Sinha Path, 245 6508 GUWAHATI 781003 5-8-56C, L.N. Gupta Marg, Nampally Station Road, HYDERABAD 500001 2320 1084 Prithavi Raj Road, Opposite Bharat Overseas Bank, C-Scheme, JAIPUR 302001 222 3282 11/418 B, Sarvodava Nagar, KANPUR 208005 223 3012 Sethi Bhawan, 2nd Floor, Behind Leela Cinema, Naval Kishore Road, 261 8923 LUCKNOW 226001 H. No. 15, Sector-3, PARWANOO, Distt. Solan (H.P.) 173220 235 436 Plot No A-20-21, Institutional Area, Sector 62, Goutam Budh Nagar, NOIDA 201307 240 2206 Patliputra Industrial Estate, PATNA 800013 226 2808 Plot Nos. 657-660, Market Yard, Gultkdi, PUNE 411037 2427 4804 "Sahajanand House" 3rd Floor, Bhaktinagar Circle, 80 Feet Road, 237 8251 RAJKOT 360002 T.C. No. 2/275 (1 & 2), Near Food Corporation of India, Kesavadasapuram-Ulloor Road, Kesavadasapuram, THIRUVANANTHAPURAM 695004 255 7914 1st Floor, Udyog Bhavan, VUDA, Siripuram Junction, VISHAKHAPATNAM-03 271 2833 *Sales Office is at 5 Chowringhee Approach, P.O. Princep Street, KOLKATA 700072 2355 3243 †Sales Office (WRO) Plot No. E-9, MIDC, Rd No. 8, Behind Telephone Exchange, Andheri (East), Mumbai-400 0093 2832 9295

PRINTED BY THE MANAGER, GOVERNMENT OF INDIA PRESS, FARIDABAD