# REUSE NOW Industrial Water Use and REUSE Workshop

ISWS San Antonio, TX Larry Gurnari | Veolia Water Solutions & Technologies



Solutions & Technologies



### **Presentation Overview**

- OVERVIEW
- VEOLIA
- TECHNOLOGIES
- CASE STUDIES
- WATER IMPACT INDEX



### Something For Everybody:

- Technologies
- Unit processes/applications
- Case studies including operating data
- Focusing on the different technologies and how they have been applied in REUSE applications world wide.

 No polynomials, organic chemistry (or inorganic chemistry for that matter)

- The US reclaims 6.5 % of treated (municipal) waste water ~(2.3 billion gals./day)
- Singapore reclaims 30%
- Israel reclaims 70%
- Australia reclaims 8%; but several projects on the board so this percentage will increase
- Industrial water usage growing at annual average rate of 3.7%
- Estimated annual industrial water withdrawals are in the 1.8 T gals (ie 10<sup>9</sup>) (700 B m3)

### DEFINE REUSE?

- Treat an "on site" source, use it on site and return water (discharge)
- Treat an "off site" source (import) use it on site and return water
- Treat on site and also treat discharge on site with no or some reduced return
- Any treatment that reduces the amount of fresh water consumed while still meeting return limits (NPDES, POTW) for whatever might be discharged
- Imperative no matter what conserve water at all stages
- Crucial to work to together (Industry, Municipalities, Agriculture and Agentices)

- REUSE PROJECT SPECTRUM
  - Easy >>> Complex
  - Low Volumes (gpm) >>> MGD size
  - Less \$ >>> \$ MM
  - Weeks or months >>> Years

### IMPEMENTATION

- Survey Plant (absolutely)
- Bench Test (probably)
- Pilot Demonstration Test (maybe)
- Add/Change Chemistry
- Add Equipment (refurbish)
- Add Services (support, training, analytical)
- Add Equipment, Chemistry & Services (bundled or wrap)
- Change/Modify SOP's

# Why REUSE

- Water Stress due to:
  - Population growth
  - Global climate changes
  - Industrial development
  - Droughts
- Cost & (un)reliability of supplies
- State regulatory will eventually enforce mandatory REUSE
- Pollution abatement; must treat anyway





### Key Benefits Of Water REUSE

 Clients need to treat effluent anyway; why not recycle and reduce fresh water consumption 

- Lowering fresh water consumption should lower operating water costs (water cost will increase over time as *True Cost of Water* is rationalized and accepted)
- Ability to expand production without increasing water consumption or negatively impact local enivronment
- Regulatory compliance and environmental sustainability working toward a *Green Footprint*

# The Paradigm Shift

- Waste Water >>> Water
- Recover Water
- Recover Energy
- Recover Resources

### Scrap the Waste Water mentality ...(it's water); it may be off spec water; it may require treatment; but it is a recoverable and valuable resource

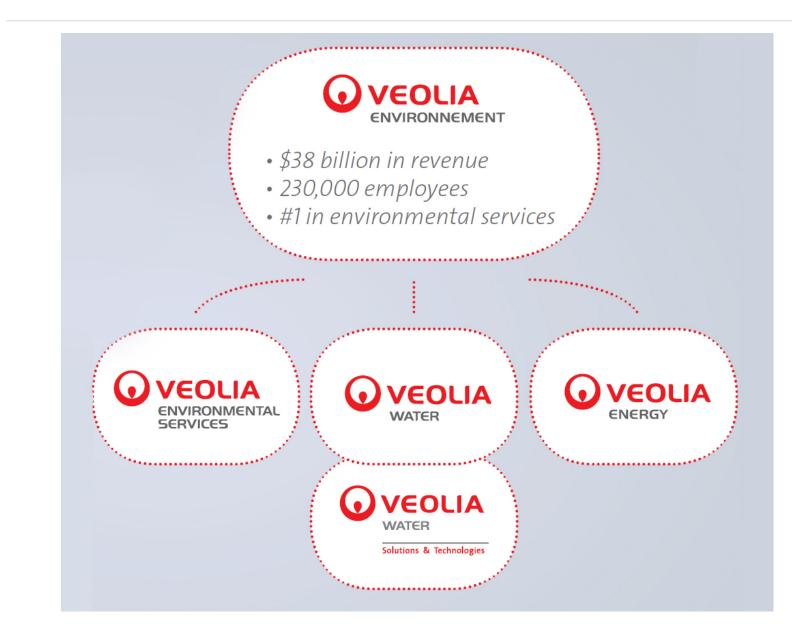


### Veolia Environnement

- Organization
- Veolia Water
- Key Figures



### Veolia Environnemnt



 $\bigcirc$ 

### Veolia Water

- World Leader in Water and Waste Water
- Specialized in Outsourcing Services for
  - Municipal authorities
  - Industrial and service companies
- Major designer and integrator of technological solutions providing Water and Waste Water facilities and services worldwide

### **Key Figures**

•89,094 Employees
•Provides water service to 100MM people
•Provides Waste Water service to 71MM people
•\$15.9B revenue in 2012



# Veolia Water Solutions & Technologies

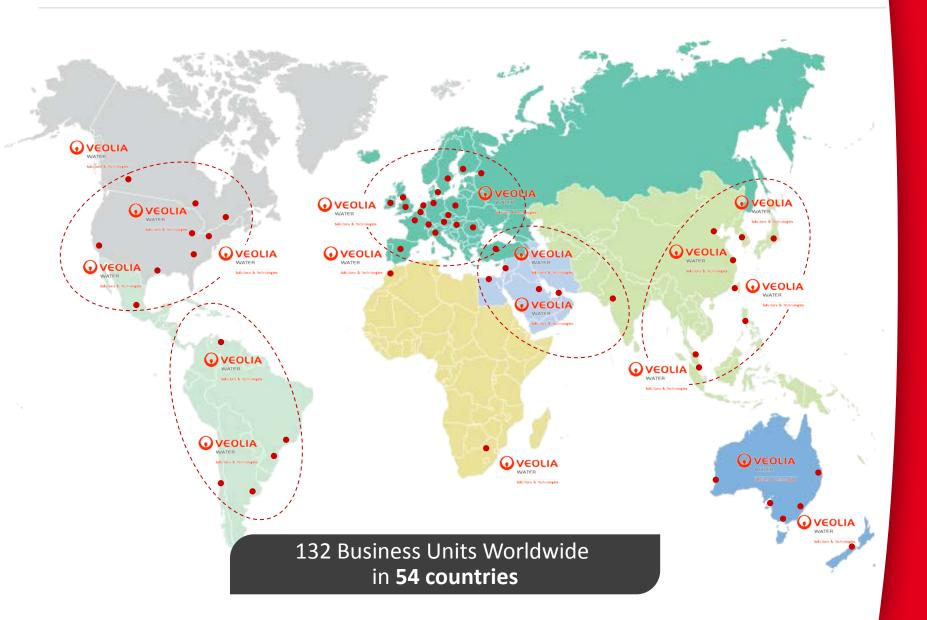
- Global Network, Local Expertise
  - Technology and application development
  - Process design expertise; plant survey & evaluation; including bench-scale to fullscale pilot demonstrations
  - Pre-engineered and custom designed systems; variety of execution methods to suite the client including Mobile solutions
  - Hydrex<sup>™</sup> chemistry/chemicals

### **Key Figures**


10,767 Employees
Operating 54 countries
Over 350 proprietary technologies
\$3.1B revenue in 2012



### **Veolia Water Solutions & Technologies**



lacksquare



- Sources
- Quality
- Users (Current & New)
- Drivers



- SOURCES:
  - Surface, Groundwater, Well; (City)
  - Cooling Tower Blow Down
  - Boiler Blowdown
  - Stormwater/Rainwater
  - Waste Water (Municipal & Industrial REUSE are already inter-related and will become more so)

- WATER QUALITY:
  - Total Dissolved Solids (TDS) cations/anion
  - Specific Cation/Anions (Ca + Mg, SO4, Cl, SiO2)

 $( \mathbf{r} )$ 

- Organics (DOC/TOC; BTEX, PAH's, etc)
- Trace Metals (As, Se, Fe, Mn, Al, etc)
- Possibly Biological (if so BOD, COD, nitrogen, pathogens, nutrients, etc)

 $( \mathbf{r} )$ 

- CURRENT RETURN POINTS:
  - NPDES
  - POTW
  - Impoundment (keep on site)
  - Deepwell Disposal
  - ZLD (maybe no return of any liquid)
- NEW USERS:
  - Rates, Volumes
  - Water Quality
  - Water Stress
  - Other Options (conservation, etc)

# **Drivers for REUSE**

- Source, Quality, Return and REUSE options drive Technology development and application knowledge
- Existing technologies, expertise and experience do and will meet water quality challenges
- The value of water will increase significantly in the future ("True Cost of Water")
- Local infrastructure requirements could limit reuse opportunities (location issue)
- Many locations (expecially coastal) experiencing severe water shortages (poulation growth, climatic)
- Many existing water management strategies are unsustainable



### Technologies

### Summary

• Main Design Features

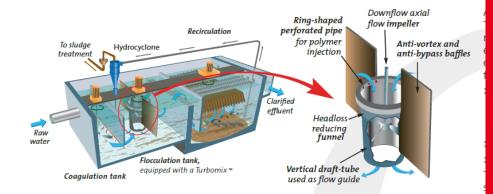


# **Key Technologies**

 ACTIFLO<sup>®</sup> (TSS, turbidity, softening, TOC reduction, etc.)  $\bigcirc$ 

- MULTIFLO™ (higher TSS applications)
- Discfilter
- AnoxKaldnes<sup>™</sup> Moving Bed Biofilm Reactor (MBBR)
- NEOSEP™ Immersed Membrane Bioreactor (MBR)
- OPUS<sup>™</sup> & OPUS II Technologies (water recovery)
- Zero Desalination Discharge (ZDD) (water recovery; brine management as well)
- DenseSludge<sup>™</sup> (HDS) (reduction of liquid sludge)
- New Patent on Low Level Phosphorous Removal

- Suspended Solids Removal
  - Actiflo<sup>®</sup>
  - Multiflo<sup>®</sup>
  - DenseSludge<sup>®</sup> and Multimedia Filters
  - 3FM Filters<sup>®</sup> (Flexible Fibre Filter Module)
  - Precoat Filters
  - Membranes (MF, NF, Ceramic)



- Dissolved Organics and Inorganics Removal
  - Macro Porous Polymer Extraction (MPPE<sup>®</sup>)
  - Granular Activated Carbon (GAC)
  - Reverse Osmosis (RO)
  - Nano Filtration (NF)
  - Membrane Degasification
  - Desalination

#### Oil Removal

- CPI, DAF, IGF, TiPSS<sup>®</sup>
- Walnut Shell Filter : Power Clean®
- MPPE<sup>®</sup> (L/L extraction; BTEX, PAH)
- Ceramic Membranes



#### Demineralization

- Reverse Osmosis
- Ion Exchange
- Condensate polishers
- Mixed bed polisher
- Chemical dosing systems
- Deaerators

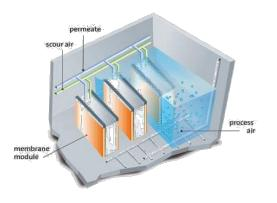








 $\bigcirc$ 



#### Biological Treatment

- AnoxKaldnes<sup>®</sup> MBBR
- MBR: Biosep<sup>®</sup>
- Fluidized Media Fixed film
- Off-gas BioFilter
- VOC control

### Salt Removal

- KOH Recovery (Hardtac<sup>®</sup>)
- Multi Stage Flash (MSF) evaporation
- Multi Effect Distillation (MED)
- Reverse Osmosis (RO)
- Mechanical Vapour Compression (MVC) Evaporation
- Brine Concentration / Crystallization (ZLW or ZLD)

### • Cooling Water Treatment

- Side-stream filtration
- Cooling tower blow down treatment
- Zero liquid discharge and reuse

### Mobile Water

- Aquamove<sup>®</sup> / Aquadem<sup>®</sup>
- Specialty Water Treatment Chemicals
  - Hydrex<sup>®</sup> products



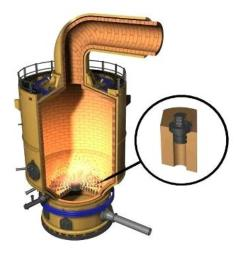


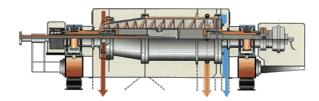




### Sludge Treatment

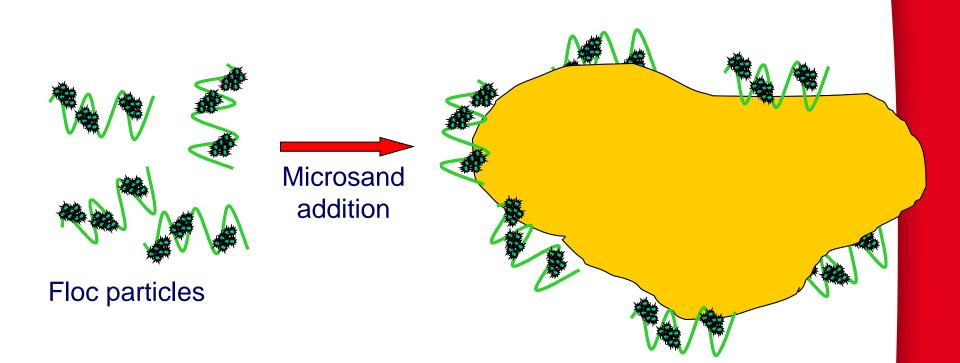
- Thickening
- Filter press and belt press dewatering
- 3 and 2 phase centrifuges
- Drying
- Incineration (Pyrofluid<sup>®</sup>)
- Coker injection
- Odor detection and control: Odowatch<sup>®</sup>
- Demineralization (Ion Exchange)
  - Single and Mixed Beds
  - WAC/SAC WBA/SBA
  - Selective Ion Exchange








### **ACTIFLO®** Ballasted Flocculation



 $\bigcirc$ 

### **ACTIFLO®** Principle

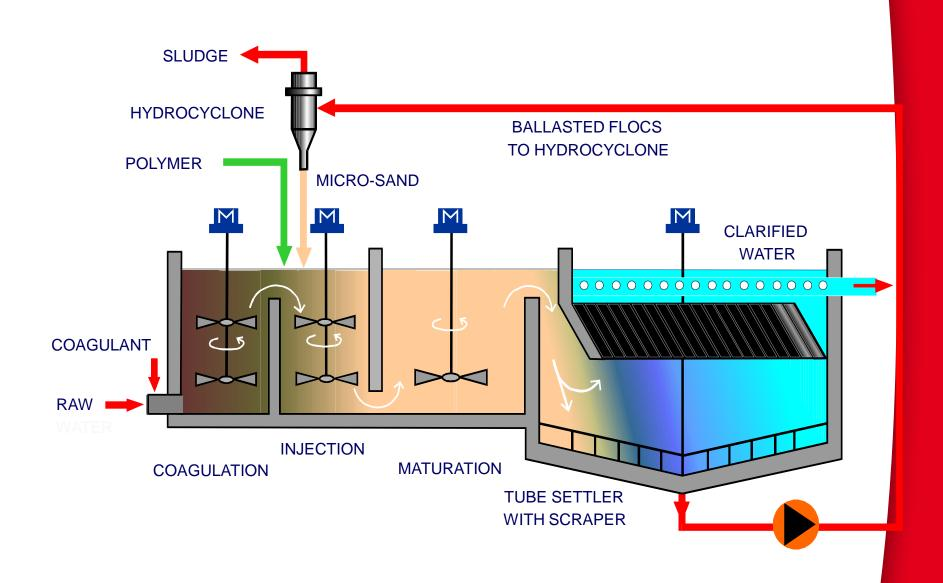


 $\odot$ 

**3** seconds

8 seconds

### **ACTIFLO®** Flow Schematic



### ACTIFLO<sup>®</sup> Process Higher Rates Result in Lower Footprints

Process >>>	Conven- tional	Lamella Clarif.	Ballasted Floc.
Rise Rate (gpm/ft <sup>2</sup> ) >>>	(0.2 - 0.8)	2.4 - 6.0	16.0 - 48.0
Footprint >>			

 $\bigcirc$ 

### Actiflo ThyssenKrupp Calvert, AL



# MBBR (Moving Bed Bio-Reactor)

#### **Characteristics**

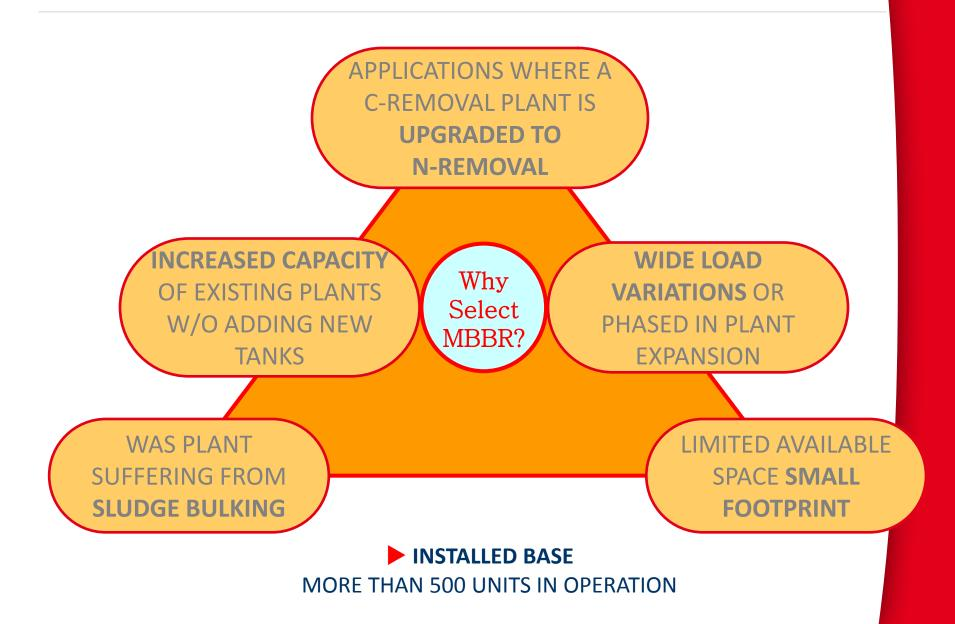
- ► AnoxKaldnes<sup>TM</sup> is the MBBR pioneer
- Biological treatment of carbon and/or nitrate using biomass attached to a moving carrier
- Continuous process, no backwash
- Compact, small footprint

#### **Advantages**

- High tolerance to load and toxicity variations
- Lower solids production (loading on clarifier)
- Better removal efficiencies at higher loading rates
- Tolerates lower operating temperature than conventional suspended growth systems

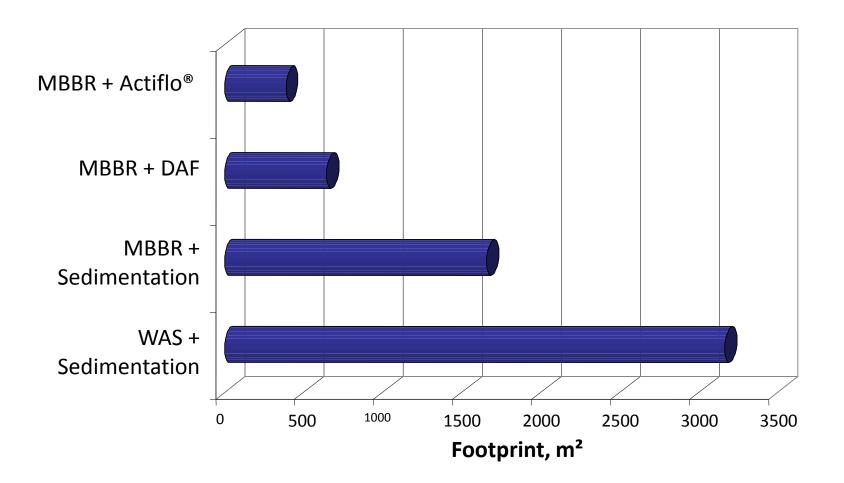


### **MBBR - Applications**



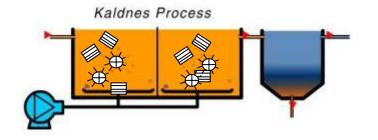
( )

### **MBBR – Footprint Comparisons**

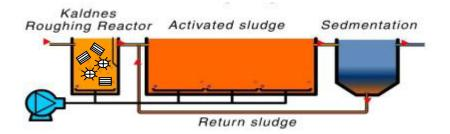


 $\bigcirc$ 

### **MBBR Process Configurations**

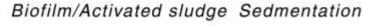


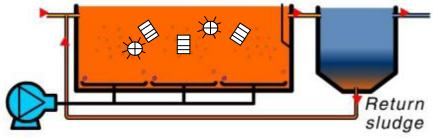
MBBR Process (standalone no RAS; can be multiple reactors depending on BOD, Nitrify, De-nitrify, TSS loading)



#### BAS<sup>™</sup> Process (Improve perf. or increase capacity of existing plant)

 $HYBAS^{TM}$ (BOD >>> BOD + N)





# Discfilter

### Unique Filtration Technology

- Woven Cloth Filter Elements
- Inside -Out Pattern; Gravity Flow
- Counter-Current Backwash Process
- Particulate Removal

### High Rate Filtration Process

- 70 to 80% smaller than Conv. Process
- Small Footprint Modular Design
- Low Capital & Installation Costs
- Low Backwash Waste Volumes
- Low Head Loss 8" 12"

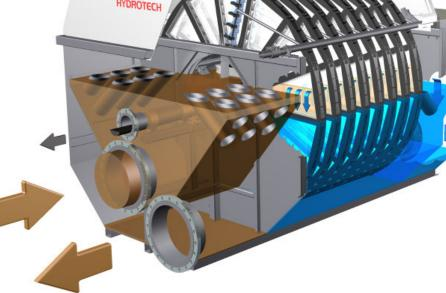
### Options

- Stand alone Package Technology
- Placement in Concrete Tanks
- Good Quality Effluent
  - Turbidity < 2 NTU



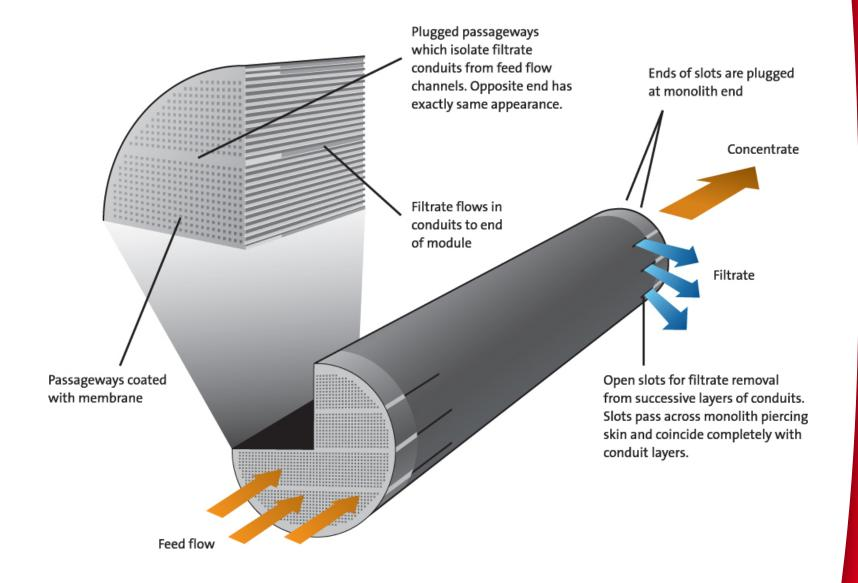
## Discfilter

- Clarifier Polishing
- CT Make-Up & CT Sidestream Filtration
- Effluent Polishing;
   Title 22 Certified for
   Tertiary Filtration
- Gravity flow; rates up 6000 gpm per unit; multiple trains

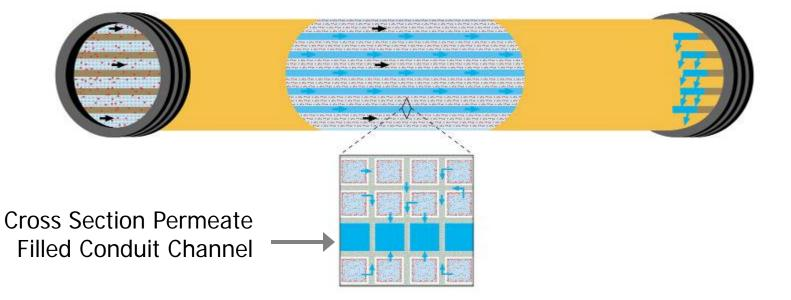


- Integral Backwash Pump
- 10 -50 micron polyester replaceable woven screens

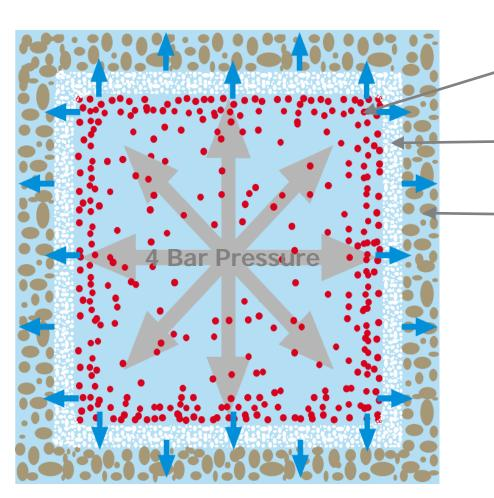
## CeraMem Ceramic Membrane Module



## **CeraMem Ceramic Module Operation**



# **CeraMem Ceramic Module Cross Section**



Filtration Cake Layer

 $\bigcirc$ 

-Membrane

-Porous SiC Support

Suspended Solids

Permeate Flow Path

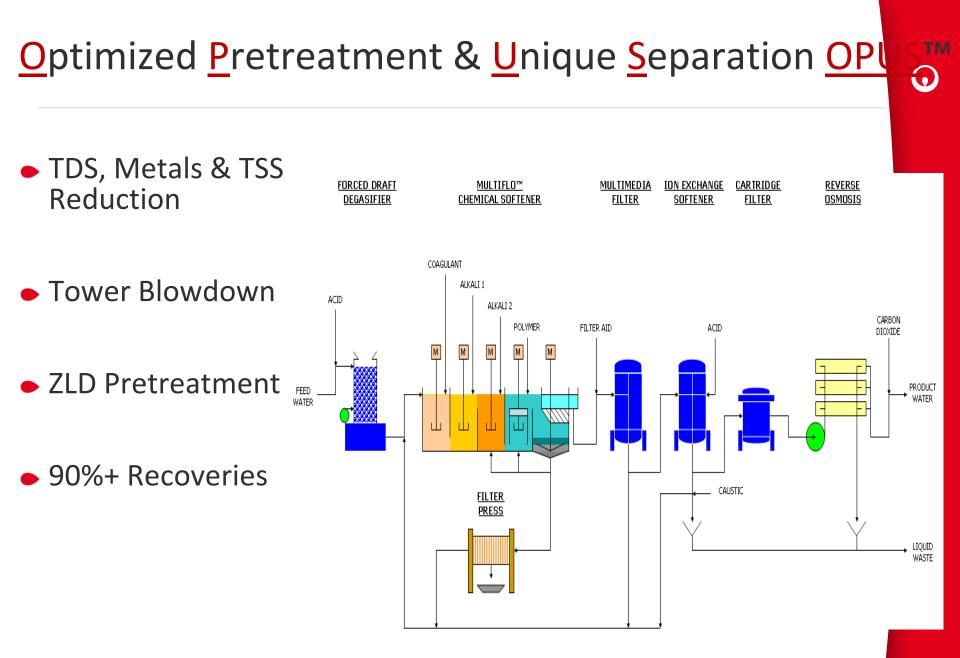
### SAGD OPUS Pilot Results Permeate, Feed, and Concentrates Samples



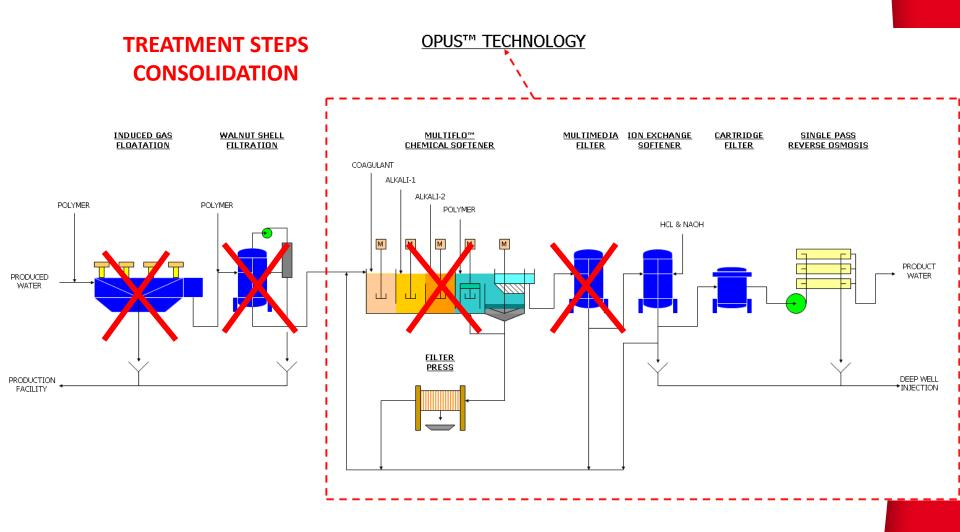
## **Brine Management**

### Evaporation Ponds

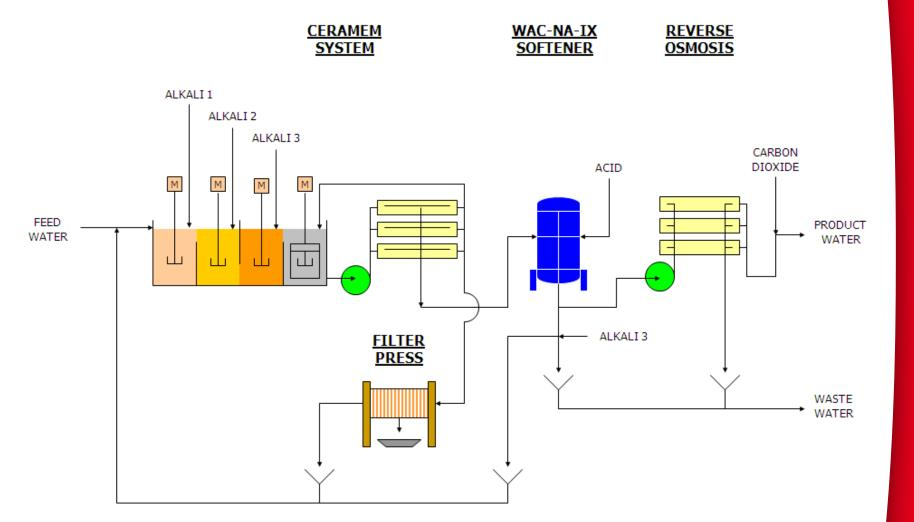
- Large Land Area; Capital Intensive (construction, liners, permitting)
- Limited to Arid Climates Only
- Deep Well Injection (DWI)
  - Often Difficult To Permit
  - High Pumping and Monitoring Costs
  - Possible Contamination of Local Water Supplies; Deteriorate Soil Quality
  - Can be costly; level of risk to users
- Hauling
  - Expensive (Up to \$0.25/gallon)
- Sewer Disposal
  - Salt impacts downstream treatment facilities
- Zero Liquid Discharge (Evaporator/Crystallizer)
  - Capital and Operation Cost Intensive for large volumes



### 1<sup>st</sup> Generation OPUS

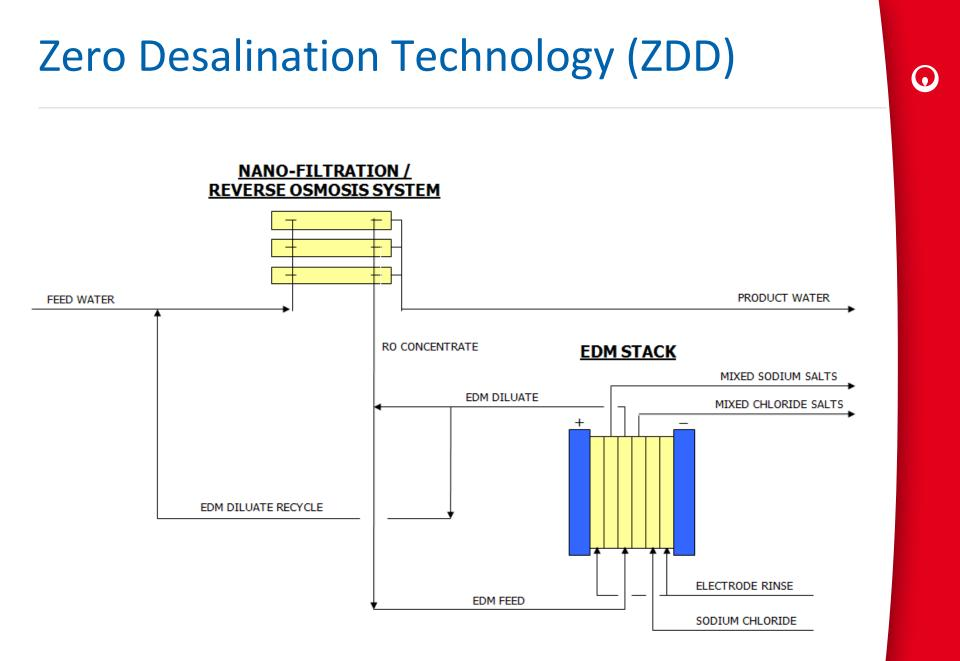


## **OPUS<sup>®</sup>** <u>II</u> Technology



 $\odot$ 

45



## Reverse Osmosis - Benefits

- Reliable and Consistent Technology
- Easy Operation & Maintenance
- Treated Water Meets Potable Quality Standards
- Low Chemical Consumption
  - High Salt Rejection (> 98%)
  - Effective at Removing Emerging Compounds
  - Membrane is a Physical Barrier





## **Reverse Osmosis - Considerations**

- Brine Management (especially as the feed TDS increases)
  - •<100% Conversion (75% Typical)</p>
  - Salinity
  - Sustainability
- Energy if Costs Rise
- Scaling Limits Efficiency and Recovery (if it cannot be controlled)

- Pretreatment can be >50% of cost (SDI<sub>15</sub> < 3)</li>
- Environmental Issues for Concentrate Return
- Challenging Treatment Chemistry Especially for Potential REUSE recycle applications
  - Silica, Sulfate, Carbonate, etc.
  - Impacts Extent and Cost of Recovery

Need for Economical High-Recovery Water Systems

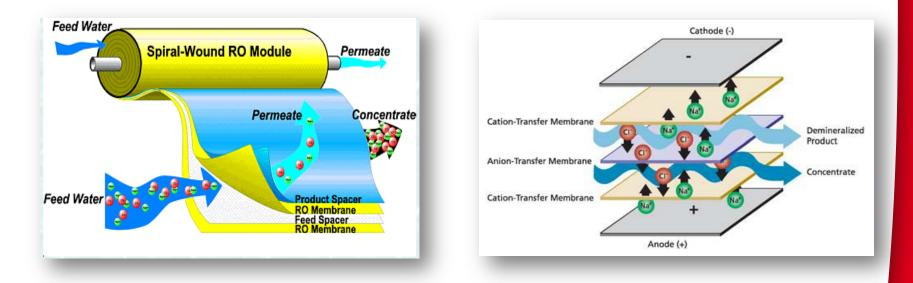
### The ZDD Process & How it Compares to RO?

### RO or NF

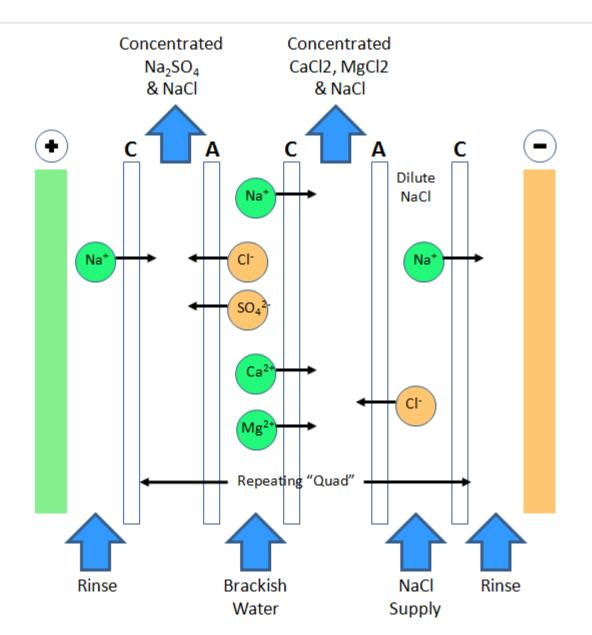
Pressure driven process moving ions across a semi-permeable barrier to reduce TDS

### ► ED

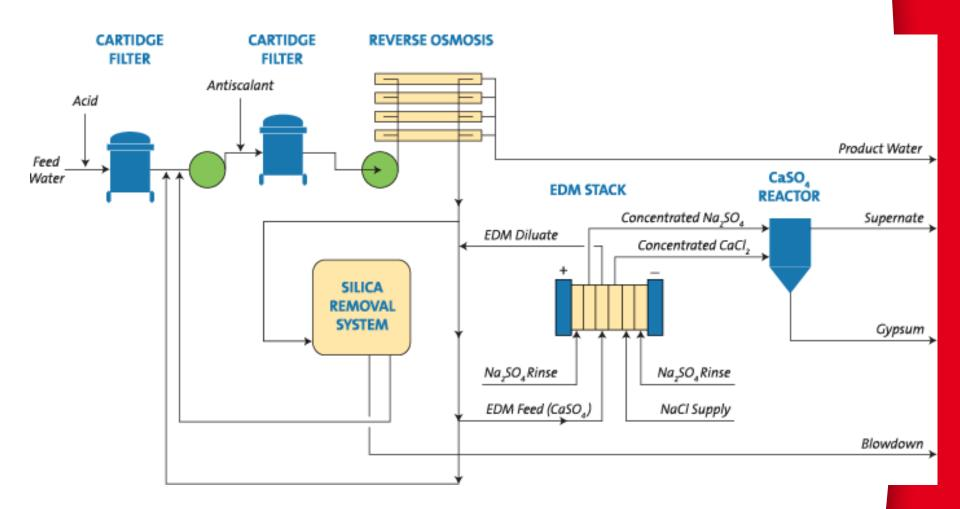
electricity is the driver to move ions across a membrane barrier again reducing TDS



## **Electrodialysis Metathesis (EDM)**



## **ZDD Process Flow Diagram**



 $\odot$ 

## **Treatment Options**

- 4.0 MGD Feed Water Design Basis Comparing four different operating scenarios
  - ➤Conventional BWRO (75% Recovery) → 511 gpm Evap Pond
  - Chemical Softening + High Recovery RO (90% Recovery)
  - ZDD with NF + EDM (98% Recovery)
  - ZLD with RO + Evaporator + Crystallizer (>99% recovery)

# **Thermal Technologies**

## Evaporators

- Rising film
- Falling film
- Natural circulation
- Forced circulation

## Crystallizers

- Enhanced Forced Circulation
- Forced circulation crystallization
- Falling film crystallizers

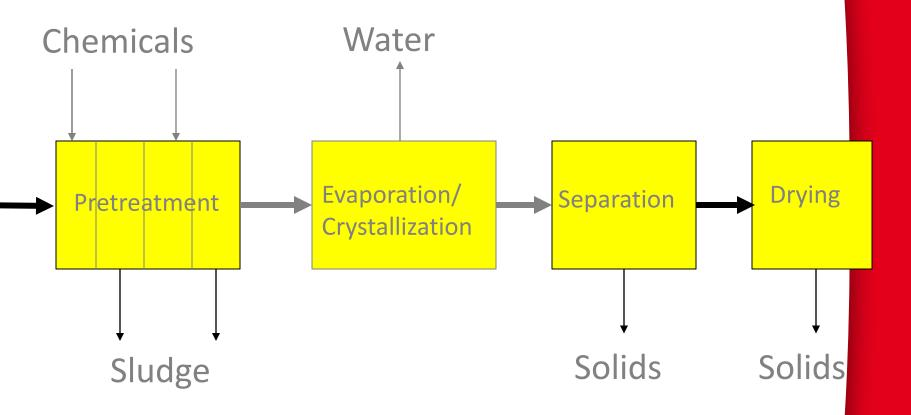




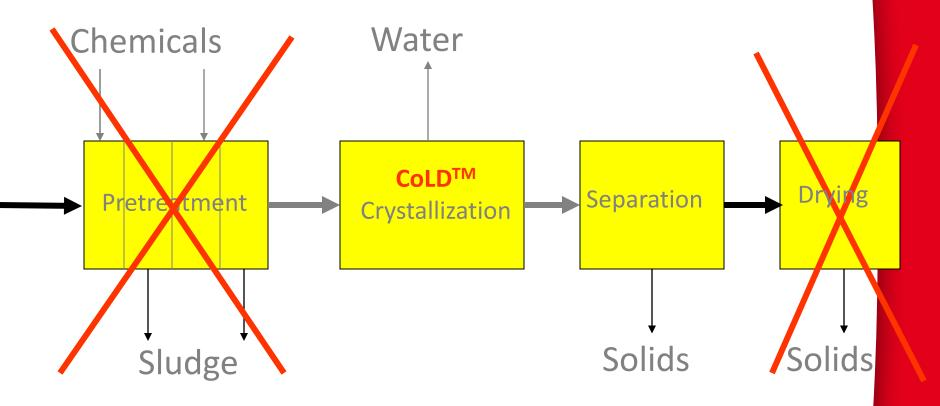
# Crystallization of high solubility salts at Low Temperature and Deep Vacuum

 $( \mathbf{f} )$ 

U.S. Patent 8,052,763



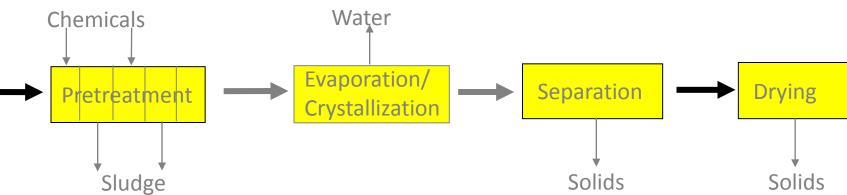
# **Cold**<sup>TM</sup> **Process**



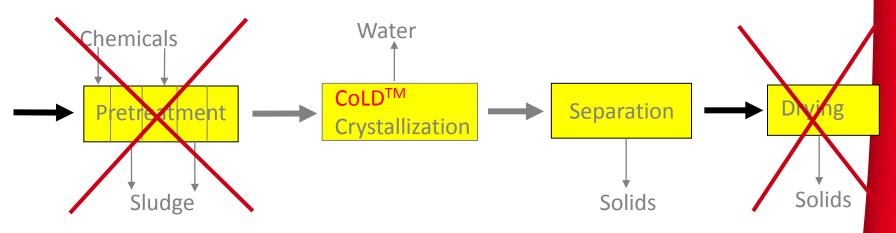
 $\odot$ 

## **CoLD<sup>TM</sup>** Advantages

### **Basic Flowsheet for ZLD**



### **CoLD<sup>™</sup>** Flowsheet for ZLD



## Advantages of CoLD<sup>TM</sup> Process

- No Chemicals, Less Sludge
- Lower Energy Requirement
- Simple System, Less Operator Attention

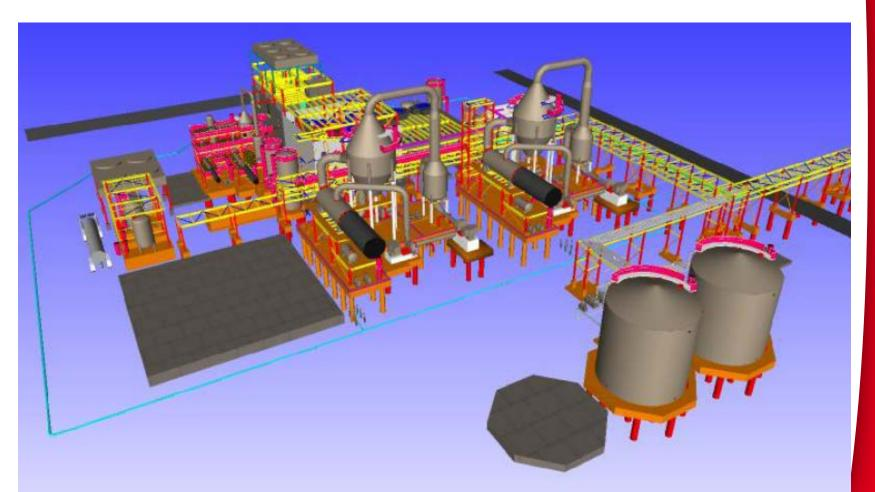
- Robust System
- Lower Capital Cost

### ZLD System for IGCC Power Plant (Start-up 2012)

- 630 MW IGCC Power Facility
- ► Zero Liquid Discharge System by HPD Includes two CoLD<sup>TM</sup> Crystallizers

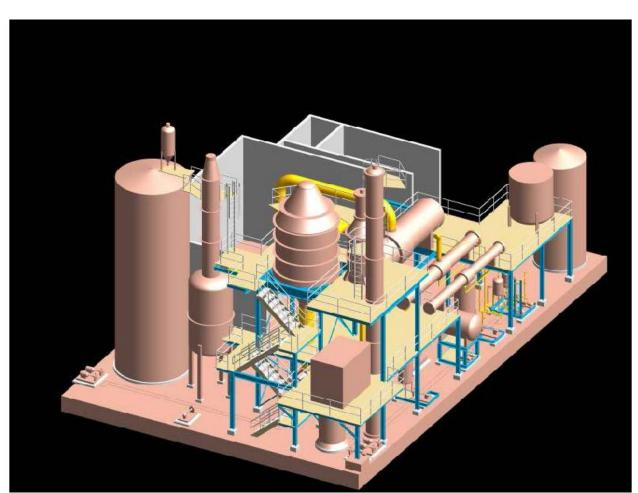
 $\bigcirc$ 

Produces Clean Water for Discharge and Dry Salt for Landfill Disposal



### ZLD System for IGCC Power Plant (Start-up 2012)

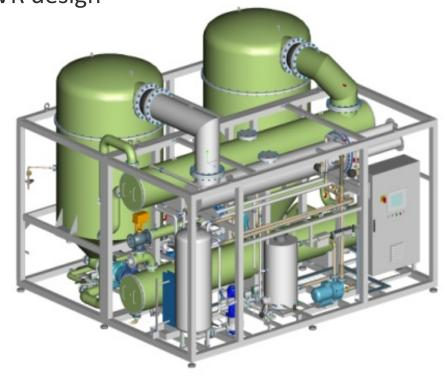
- 335 MW IGCC Power Facility
- Zero Liquid Discharge System by HPD Includes CoLD<sup>TM</sup> Crystallizer
- Produces Clean Water for Re-use and Dry Salt for Landfill Disposal



## EW 60000 Spectra Energy Canada

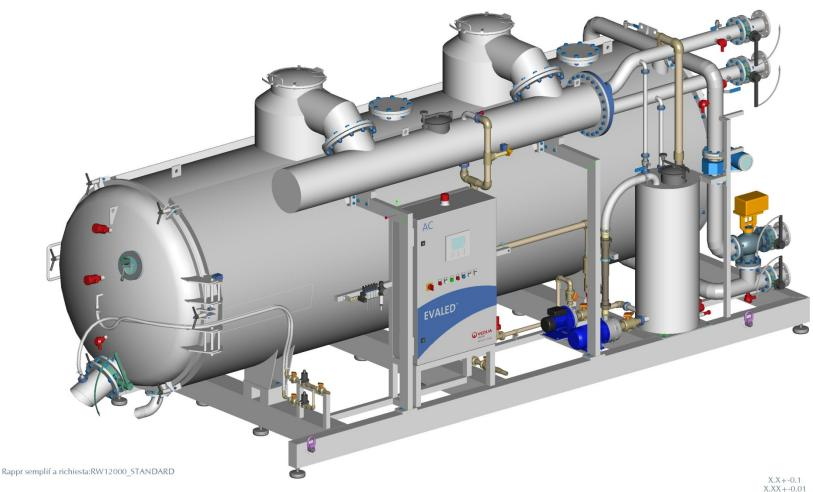
### Evaporator

- Double Effect Forced Circulation
- Also Forced Circ MVR design



Rappr semplif a richiestacEW60000\_STD

## **RW Type Concentrator Rio Tinto Mining**



X.XX+-0.01 X.XXX+-0.001 ANG.+-0.5

## **ACTIFLO®** Turbo - Aquamove Trailer



# Mobile Pilot Demonstration Units – Biological Treatment



 $\bigcirc$ 

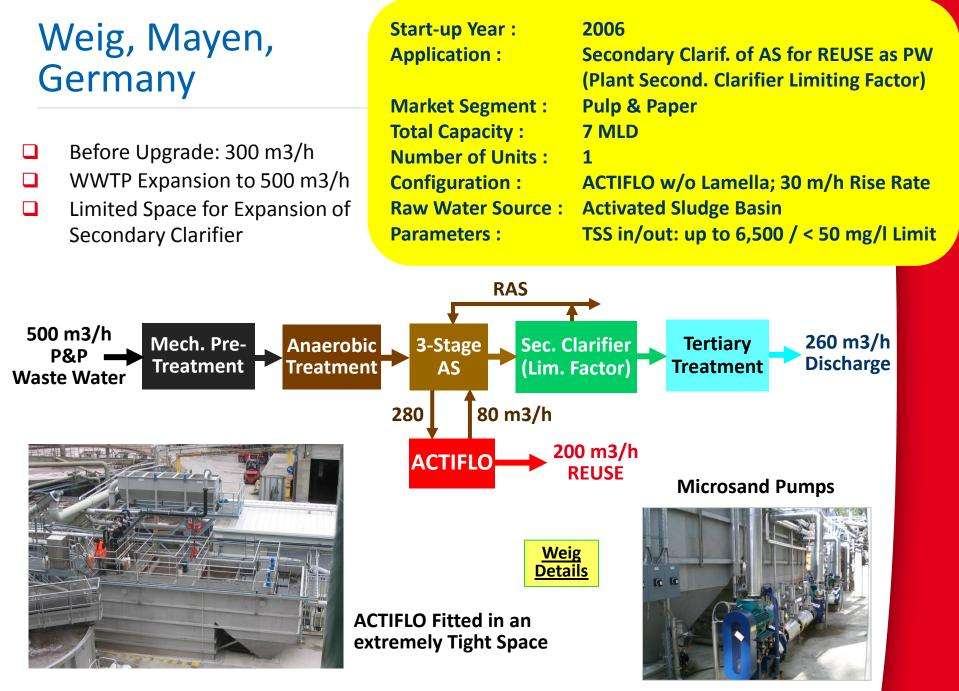
#### NEOSEP<sup>®</sup> and AnoxKaldnes<sup>™</sup> MBBR

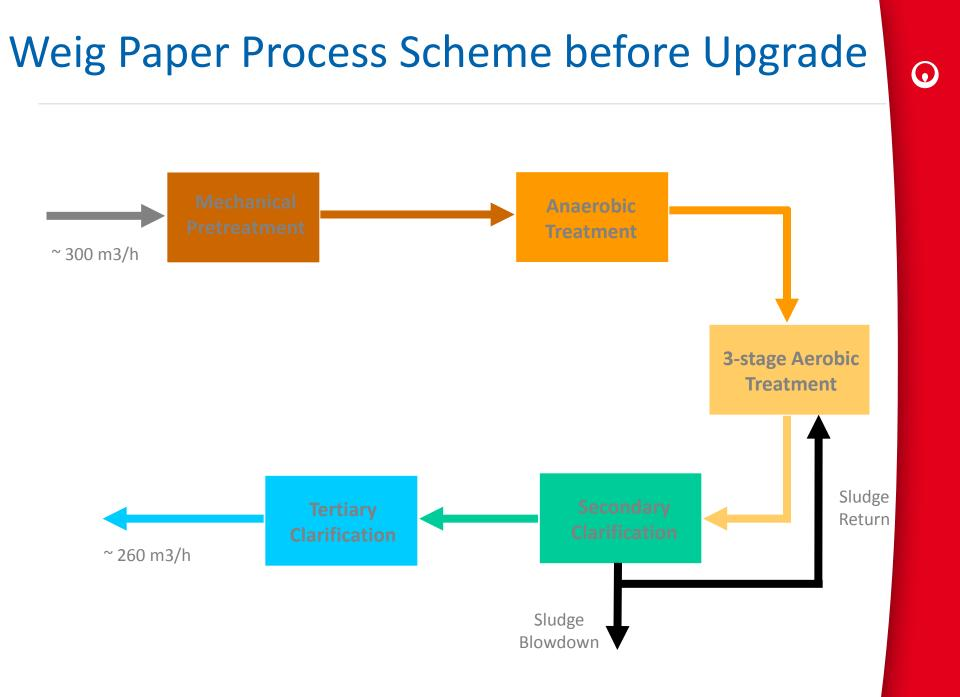


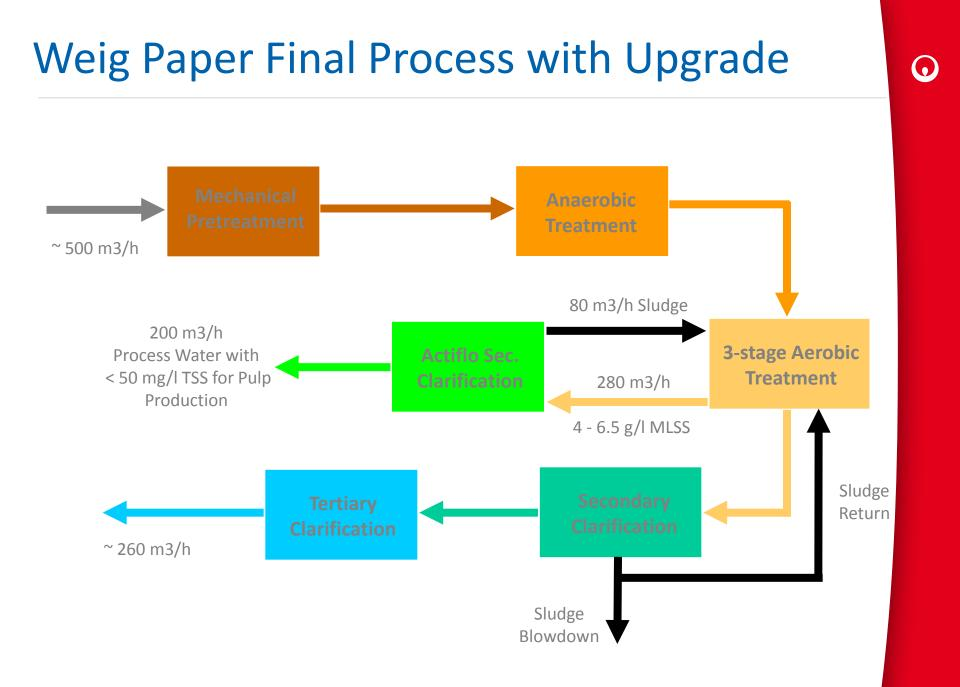
## **Case Studies**

- Summary
- Project Specifics







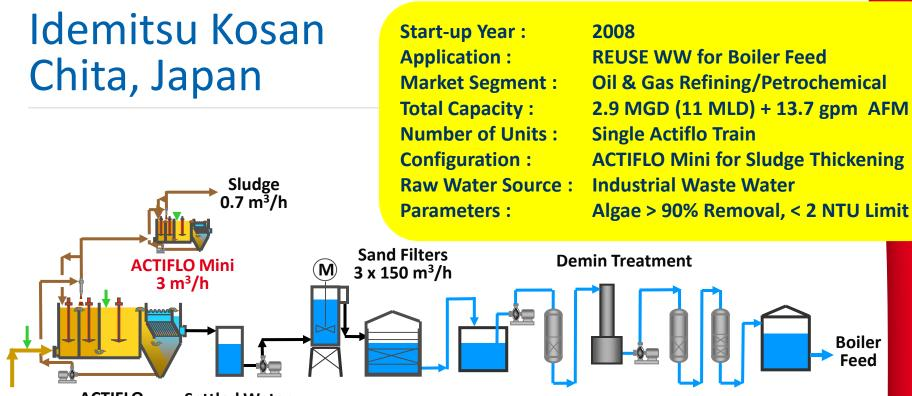


# Weig Limited Space to Upgrade System




### Actiflo Installed Upgrading Plant Performance







Settled Water < 2 NTU



ACTIFLO Mini used for Sludge Thickening

## Idemitsu Kosan, Chita, Japan - 1 x 450 m<sup>3</sup>/h (2008)

- DESIGN CONDITIONS:
  - Remove Turbidity & Algae (Melosira ~3,500 cells/ml)
  - Inlet Raw Water Turbidity; (Design < 15 NTU); (Actual 1.5 6 NTU)</p>
  - Treated Turbidity: < 2 NTU</p>
- OPERATING RESULTS:
  - Minimize Liquid Sludge Flow to < 4.4 gpm (< 1 m3/h)</p>
  - Treated TSS: Algae > 90% removal
  - Treated Turbidity: 2 NTU
- TREATMENT FEATURES:
  - Liquid Sludge from the Main Actiflo is treated with a smaller Actiflo (aka Mini ActifloMini to reduce the volume by % 40
  - The Mini Actiflo is mounted above the main Actiflo unit to minimize the footprint to (60' LG X 12'W)
  - Able to remove a majority of the Algae and produce 2 NTU water

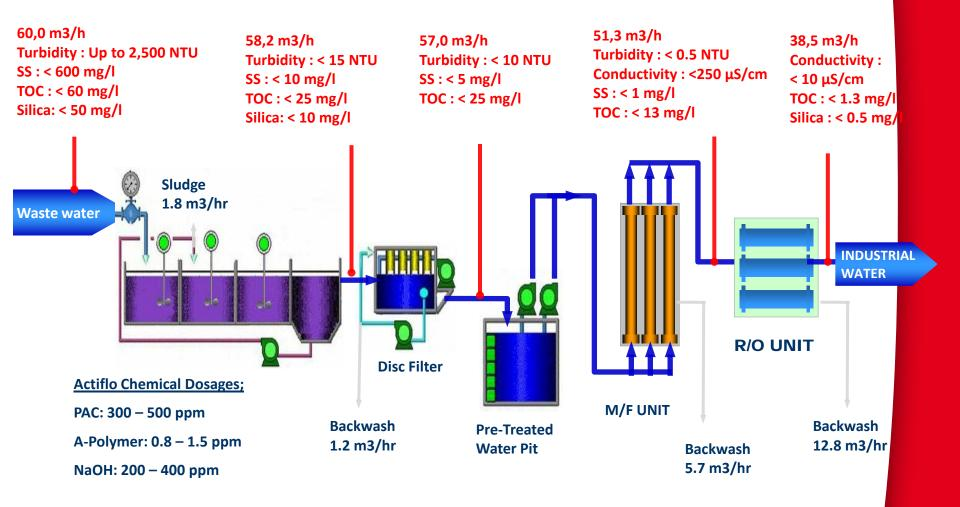
# LG Siltron P3 - 1 x 264 gpm (60 m3/h) Gumi, S. Korea

 $( \mathbf{r} )$ 

Start-up Year: Industry: Application:	2005 Semiconductor – Silicon Wafer Manufacture High TSS water from silicon cutting & polishing process
Equipment: Goal: Total Capacity: No. of Units: Water Source: Parameters : details	Actiflo + Hydrotech Discfilter (Actidisk), MF, RO SDI <sub>15</sub> < 3; Turbidity < 1 NTU 264 gpm (60 m3/h) (1.4 MLD) 1 Train Industrial Waste Water Please refer to Process Schematic for additonal

**Advantages:** Packaged design providing a compact footprint Start-Stop operation to match wafer manufacturing demand High Automated with little or no operator attention

# LG Siltron P3, Process Schematic with Operating Results



# LG Siltron P3 - Actidisk Equipment Arrangement




# Chevron San Ardo Facility Produced Water Case Study

- OPUS Technology Applied
  - Treat PW for REUSE:
    - →Surface Water Discharge →OTSG Make-Up
  - System Capacity
    - →2,100 gpm
  - Recovery Rates :
    - →System Recovery > 75%; RO > 81%
  - RO CIP Requirements

→Once 3 to 4 months; No Standby RO, > 99% Availability





# Chevron San Ardo Facility Produced Water Case Study - Treatment

CONSTITUENT (ppm)	PRODUCED WATER	<sup>1</sup> SURFACE DISCHARGE QUALITY SPECIFICATION	FINAL TREATED QUALITY
TDS	7,000	600	120
SODIUM	2,300	100	43
CHLORIDE	3,400	150	11
SULPHATE	133	150	120
NITRATE	10.0	5.0	N.D.
BORON	26.0	0.64	0.24
рН	7.5	6.5 ~ 8.4	7.0

 $\bigcirc$ 

<sup>2</sup> For Once Through Steam Generation (OTSG) Total Hardness <2 ppm as CaCO<sub>3</sub>

# Produced Water System Jobsite Chevron San Ardo Facility



# Darling Quarter Commonwealth Bank Place Sidney, Australia





- Commercial office and leisure space redevelopment
- Located in Darling Harbour next to the Sydney CBD
- Green Star rating: 6 Star/World Leader



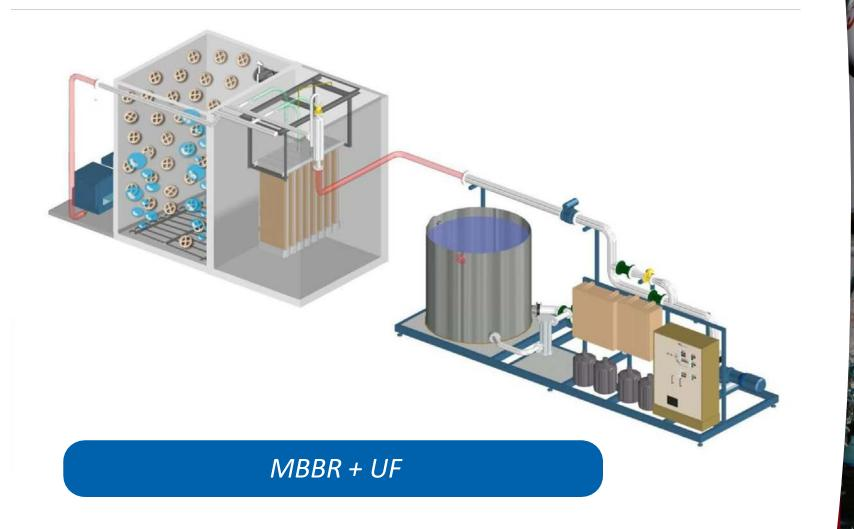
#### BUILDING DESIGN REDUCES:

- CO2 emissions by 2,500 tonnes per year
- Potable water use by 92%
- Very small footprint available for the RWP in the basement of the building (2475 ft2) (230 m2)

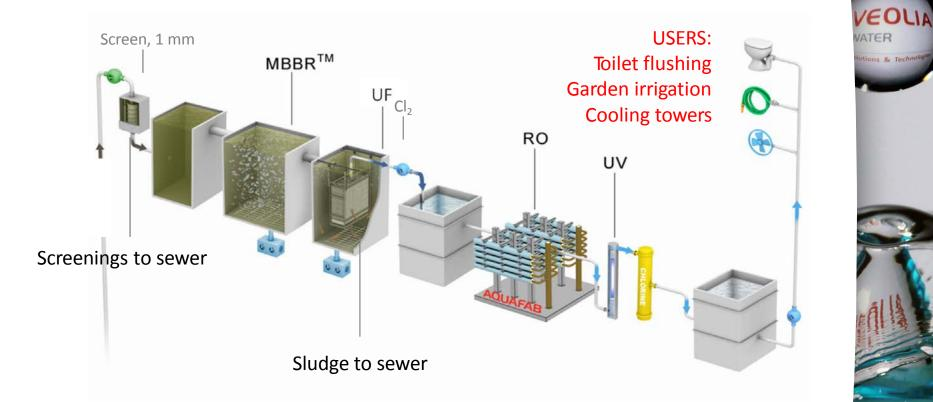




# Darling Quarter REUSE Innovative Technology Combination

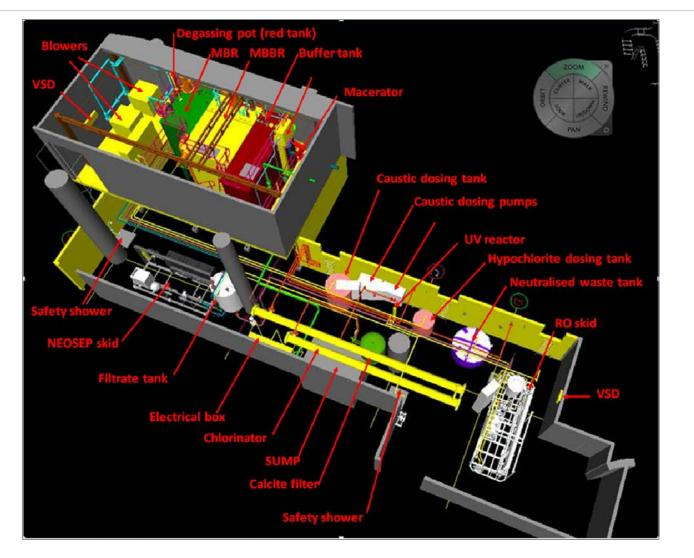


# Darling Quarter REUSE Simplified Block Flow



7.9 MM gals (60 MM liters) of drinking water are saved each year

# Darling Quarter REUSE Equipment Footprint



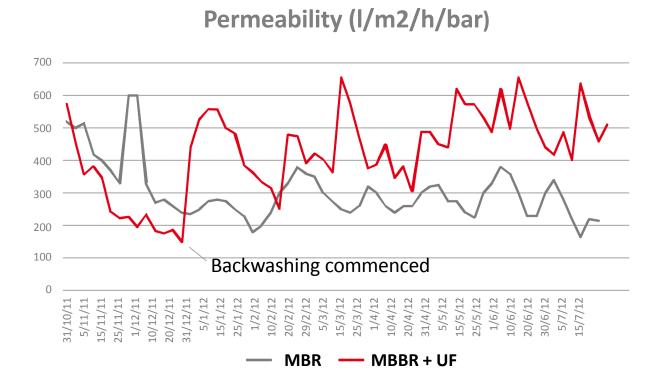


# Treated Water Quality exceeds Australian Recycled Water Guidelines

PARAMETERS	WATER QUALITY ACHIEVED
BOD5	<5 mg/L
TSS	<5 mg/L
рН	6.0-9.0
Turbidity	<0.2 NTU
Conductivity	20 – 50 μS/cm
E. Coli	<1cfu/100mL
Coliphages	<1pfu/100mL
Clostridia	<1cfu/100mL
Validated virus reduction	6.6 log reduction
Validated bacteria reduction	12.1 log reduction
Validated protozoa reduction	8.1 log reduction



# **MBBR+UF Performance Compared to MBR**



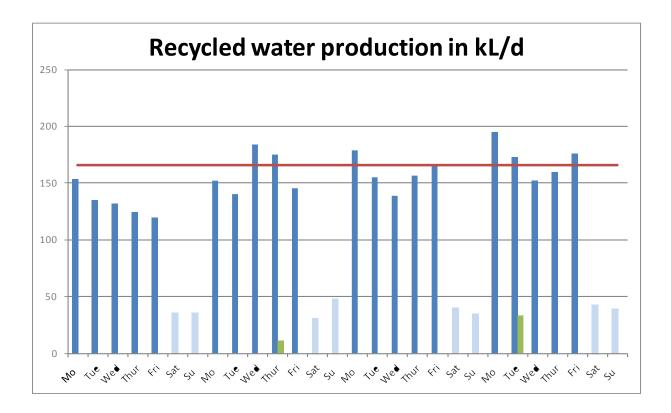
 Higher permeability and longer cleaning intervals (4 times less chemical used) for MBBR + UF compared to MBR

85

EOI

VEOUA

# **Recycled Water Plant Performance**



- Potable water top off when demand is too high; > 98% utilization using produced recycled water
- Darling Quarter potable water consumption is 0.18 kL/m2/year (more than 4X below best practice guidelines : 0.77kL/m2/Year)



# Darling Quarter Engineering Excellence Awards Winner Sydney 2012

Building and Structures category

Engineers Australia Sydney Division ENGINEERING

EXCELLENCE

AWARDS

2012

Building and Structures

Excellence Award

Arup

Joint Entrants: Lend Lease & Veolia Water Solutions & Technologies

Commonwealth Bank Place at Darling Quarter

Engineer



EXCELLENCE AWARD WINNER

#### COMMONWEALTH BANK PLACE AT DARLING QUARTER

#### Arup

Joint Entrants: Lend Lease, Veolia Water Solutions & Technologies

Commonwealth Bank Place is the largest commercial office development in Sydney's CBD. The unique development is located within Darling Quarter, a new 1.5-hectare precinct that includes a new playground, retail terrace, children's theatre and community green.

The project represents best practice in terms of:

 Place making – in particular, the integration of amenities for tourists, locals and employees into the new precinct reactivates the area.



- World class sustainability Commonwealth Bank Place is characterised by world class sustainability initiatives including tri-generation system, and black-water and rain-water systems. Integrating these initiatives into real-time displays ensures that tenants can see the tangible benefits of their behaviour.
- Best practice and novel engineering the building pushes the envelope in terms of
  engineering and architecture. The full height atria is supported by thin steel pillars and
  intersected with floating pods and cantilevered stairs which extend into the void to
  achieve the open feel desired by the architect and the tenant.

WATER

# SHELL Pearl GTL Complex, Qatar Waste Water / REUSE / ZLD

#### **Client Overview & Requirements**

 The Pearl GTL project (2011) comprises the development of upstream gas production facilities, as well as an onshore GTL plant to produce: 140,000 bpd of GTL products 120,000 bpd of associated condensate LPG (Ethane) 320,000 bpd

#### **Project Description**

- Effluent Treatment Plant
- Treatment of the cooling water blowdown for reuse in the process
- Management and optimization of water cycle targeting Zero-Liquid Discharge target
- 2 X 4400 gpm; all of the facility WW is treated to supply Process and Boiler Feed Water

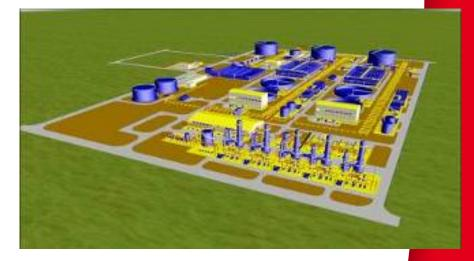
Shell Project Investment ...\$19B; \$500MM for Water Treatment REUSE

#### **Technologies & Solutions**

- Several unit processes including UF & RO
- Actiflo (100% effluent recycle)
- Sludge treatment using BC+C to minimize volume production of dewatered sludge and salt

#### **Technical Data**

Removal of solids, oil, dissolved organics, salts and pathogens



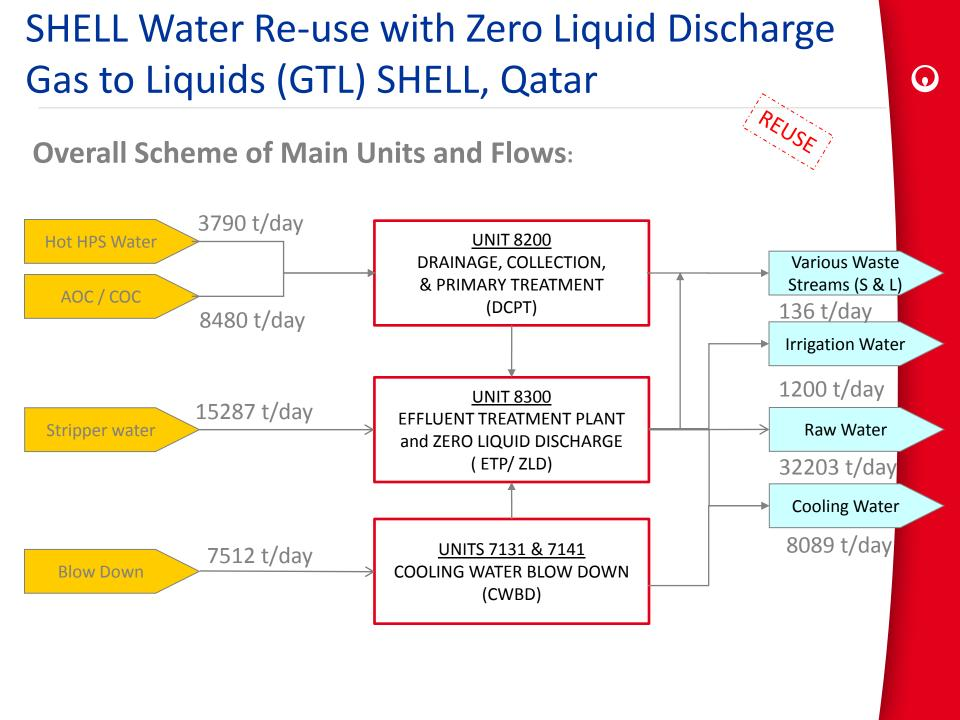
# SHELL Qatar, Pearl GTL complex, Qatar

#### **Technologies and Technical data**

- <u>Cooling Tower Blowdown:</u>
- Hollow fiber SUF PVDF membranes built with interchangeability for future maintenance; recovery rate > 90%
- Single-pass RO units with sea water membranes. The recovery rate is > 85% and the operating pressure = 16 bars.
- Effluent Treatment (ETP) and Water Reuse:
- Influent contains: Oil, organic acids, alkalinity
- CPI units for oil/water separation
- 2 Biotreater trains using activated sludge
- Hollow fiber SUF PVDF membranes built with interchangeability; to meet future maintenance; recovery rate > 85%
- **3 Double-Pass RO** units for TDS removal, including CIP units. Trains 1 and 2 have a recovery rate > 80%; the third common train has a recovery > 30%. Operating pressure is 19-20 bars.

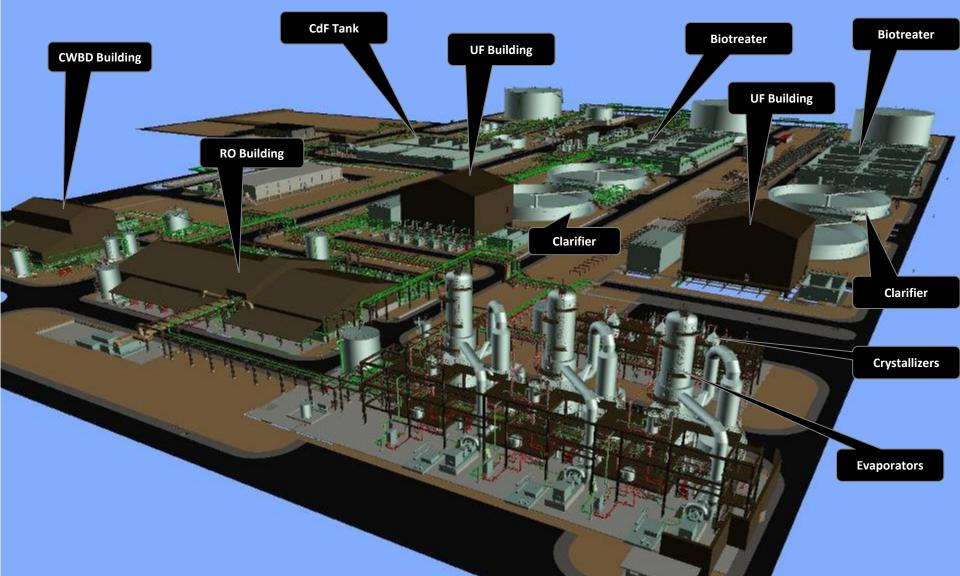


- Brine from RO is treated by
   Evaporation and Crystallization to achieve zero liquid discharge.
- Actiflo<sup>™</sup> clarification
- Bio-sludge dewatering through centrifugation before composting.



# SHELL PEARL GTL, QATAR - Effluent Plant

#### **3D Model Overview of Pearl GTL Effluent Water Treating Plant**



 $\bigcirc$ 

### ZLD for Shell Pearl GTL complex – Qatar - EPC contract delivered in 2011





17-8345

### ZLD for Shell Pearl GTL Complex -Qatar - EPC Contract Delivered in 2011





### ZLD for Shell Pearl GTL complex – Qatar - EPC contract delivered in 2011



**Evaporation - Crystallization** 

## SHELL Qatar Pearl GTL Complex Qatar



Submerged Ultrafiltration

> Reverse Osmosis



 $\bigcirc$ 



Evaporation

Biotreater



## SASOL Landlord, South Africa REUSE

#### **Client Overview & Requirements**

- Established in 1950 by South African government, Sasol is a global energy company with operations in chemicals, fuels and gas, and has now 50 entities w/ 30,000 employees.
- Headquartered in Johannesburg, South Africa engaged in the commercial production and marketing of chemicals and liquid fuels; with a growing interest in oil and gas exploration.
- Waste Water being reused for Sasol's fuels enhancement and polymers expansion project.

#### **Project Description**

 Cooling towers blowdown reuse through construction of water treatment plant and water purification installations

#### **Technologies & Solutions**

- 2 Multiflo<sup>®</sup> clarifiers, a patented process, using lamella plates
- 3 treatment trains consisting of:
  - Submerged membrane.
  - Ion exchange softeners
  - Reverse osmosis & MB demin system

#### Scope of Supply

• Design, construction and commissioning

#### **Technical Data**

See treatment line details





## SASOL Landlord, South Africa REUSE

#### **Treatment line details**

- Clarified Water
  - MULTIFLO 300 feeding the demineralization unit, chill tower of oxygen plant, process cooling water make up, and also desalination plant with reduced flow

#### Cold Lime Softener

- MULTIFLO 300 with lime and soda-ash to reduce TOC, hardness, silica
- Also treating CTBD for (full reuse) and

#### Submersible Membrane

- Pre-treatment through T- type strainers with 1 mm screen opening
  - → Control of pH, Turbidity, Conductivity, Hardness
  - $\rightarrow$  UF can also be fed directly, with clarified water or even CTBD water
- UF Membrane system (7075 m<sup>2</sup> per train, 36 l/m<sup>2</sup>.h, outlet with SDI< 3)</li>



- IX Exchange
- RO
- Mix Bed
- Flow-rate : 4580gpm



- > CLIENT: bpd) with Plant
- > MARKET:
- > START DATE:
- > FINISH DATE:
- > EXECUTION: Erection +
- > MAIN PROCESS:

Petrobras new refinery (200.000 a Water/REUSE Water Treatment 12.7 mgd/8800 gpm (2000 m3/h)

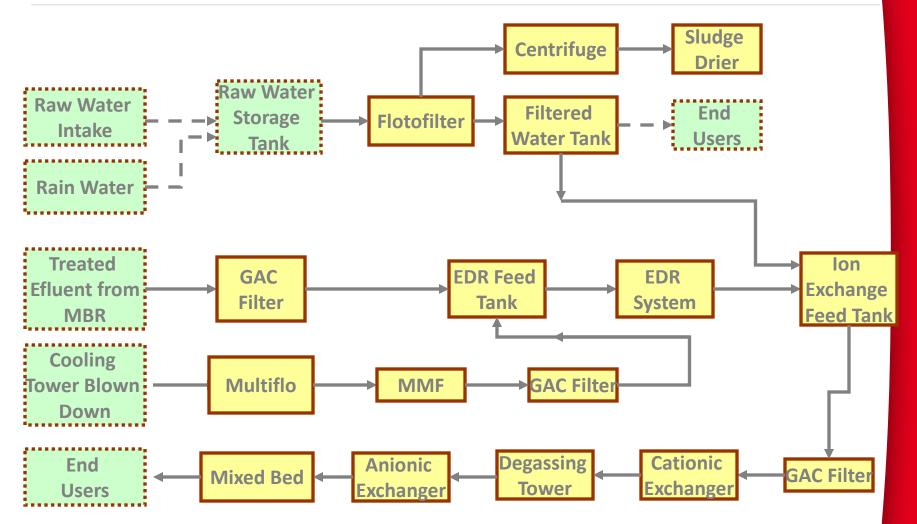
HPI/CPI

03.2009

12.2012

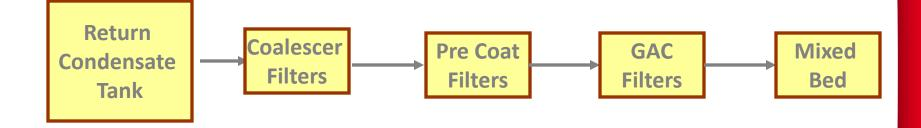
Engineering + Equipment + Civil + **Commissioning + Assisted Operation** 

**Floto-filtration** >>>Demineralization>>> Sludge Treatment >>>Dewatering (Centrifuge)>>> GAC Filtration>>>EDR Treatment + Blowdown Treatment (using Multiflo)

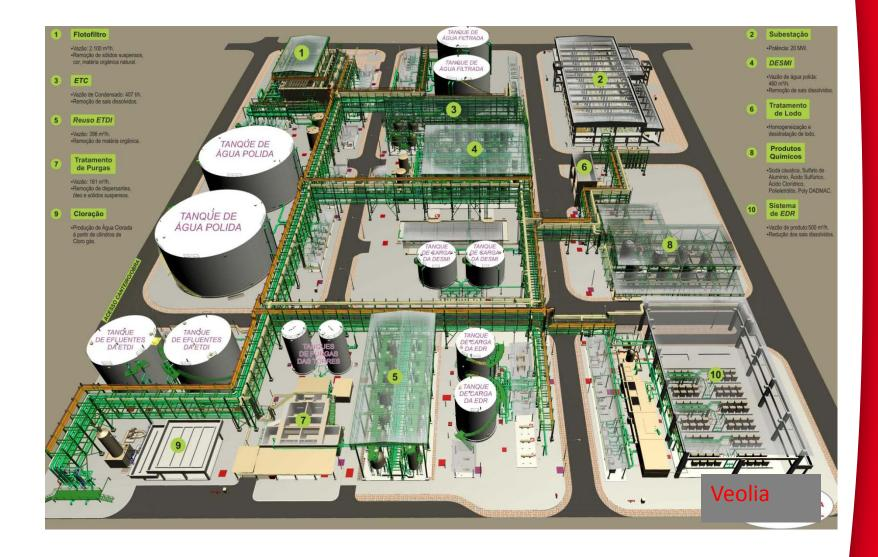


 $\bigcirc$ 

### PETROBRAS RNEST – Return Condensate Treatment 3.5 mgd/2467 gpm (560 t/h)



 $\bigcirc$ 



 $\odot$ 





### CONSOL Energy Mine Water Treatment The Issue – Mine Water Discharge

- West Virginia Department of Environmental Protection new regulations on chlorides in discharges to receiving streams
- Three mines discharge conventionally treated mine drainage from six different locations
- Current treatment for pH, metals, and TSS removal at the points of discharge does not address Chloride removal
- Risk associated with the disposal of treatment residuals



 $( \mathbf{r} )$ 

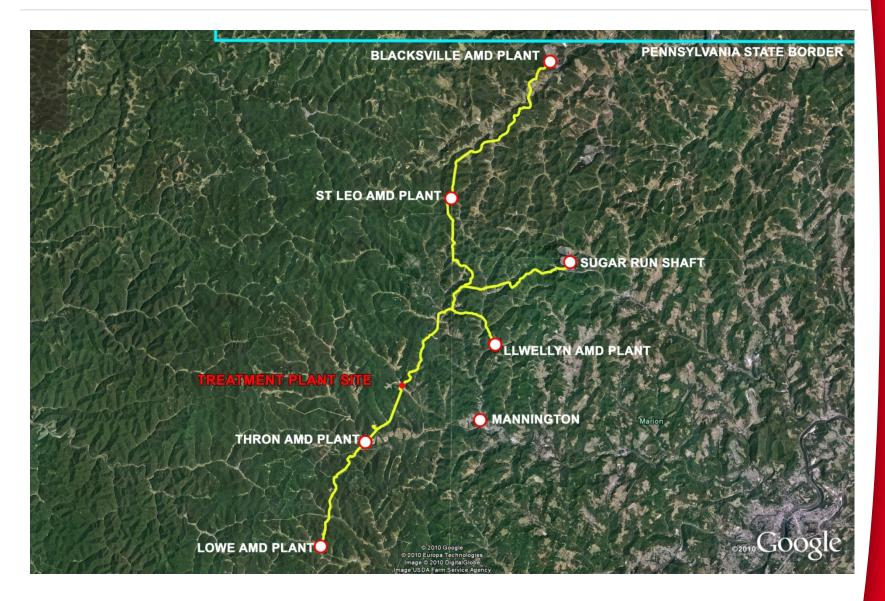
### CONSOL Energy Mine Water Treatment The Solution – Zero Liquid Waste

- After much review Consol Energy decided to move forward with a centralized treatment facility that creates Zero Liquid Waste (ZLW)
- The ZLW concept differs from ZLD in that a large quantity of water is discharged, however this water is compliant with environmental discharge requirements
- The water that is discharged is low in TDS and chlorides improving the overall quality of the river allow users located downstream to use this water
- Waste residuals are condensed into a solid that is properly disposed in an on-site landfill
- No liquid waste from the water treatment operation leaves the site



 $( \mathbf{r} )$ 

### CONSOL Energy Water Treatment -Mine Locations



### CONSOL Energy Water Treatment -Project Challenges

- Substantial capital and human resources required to meet the requirements for:
  - Project Execution
  - Facility construction (tight schedule)
  - Commissioning & Operations



# **CONSOL Energy - Design Criteria**

### Influent Water Quality

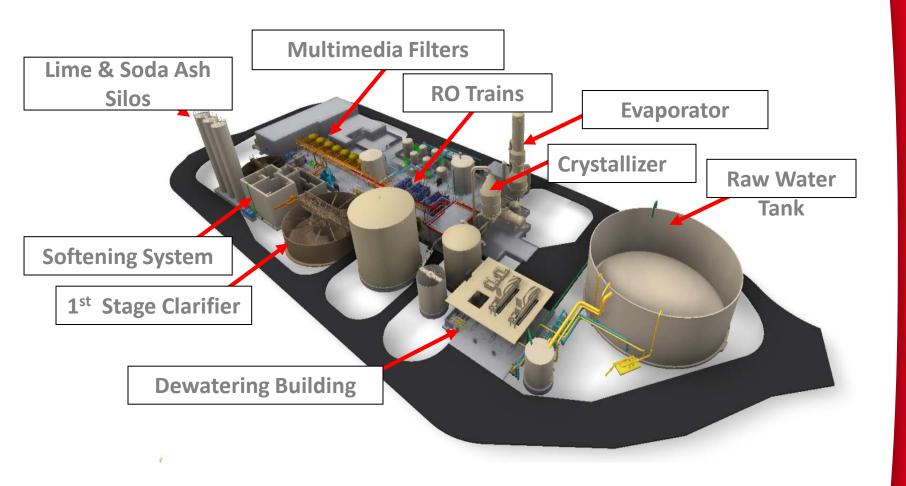
## Key Effluent Requirements

Parameters	Maximum
Design Flow, GPM	3500 max (1750 min)
pH, S.U.	5 – 10
Temperature, deg F	38 – 85
Chlorides, mg/L	1,500
Sulfates, mg/L	5,500
Iron, mg/L	150
Manganese, mg/L	2
Aluminum, mg/L	8
TDS, mg/L	10,000
TSS, mg/L	150

Parameters	Maximum Effluent Concentration		
Chlorides, mg/L	< 218		
TDS, mg/L	<150*		
pH, S.U.	6 to 9		

 $\bigcirc$ 

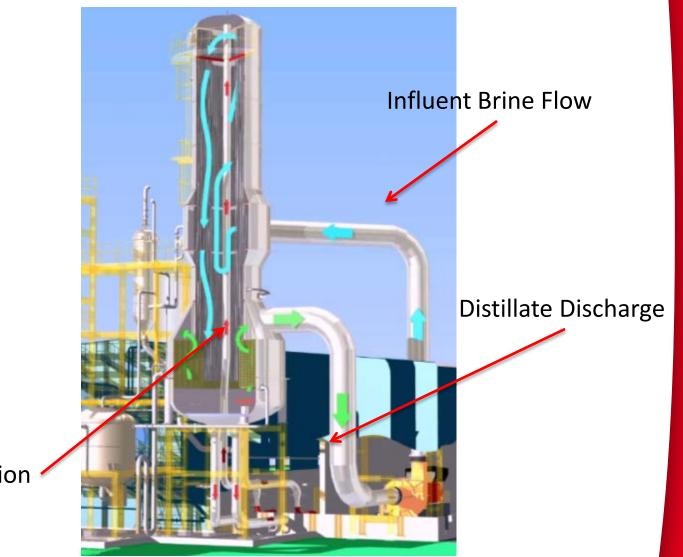
# **CONSOL Energy - Facility Overview**



### **Consol Energy - Reverse Osmosis System**



### Evaporator Design – Falling Film



 $\bigcirc$ 

Vapor Recirculation

### **Brine Management System**



# **Consol Energy - Treatment Plant Site**



Photograph from mid-July 2012

# LG Empire Upstate NY Power Project

- Commercial operation began in September 2010
- New York State's voluntary Brownfield Cleanup Program (reinvestment of resources in the environmental remediation and redeployment of existing non-productive sites)


 $( \mathbf{r} )$ 

 Use of municipal effluent (gray water) rather than fresh (groundwater) water resource



# LG Empire NY Power Project – Water Quality

lons	Gray Water	Sand Filter	Cl <sub>2</sub> Contact	Demin	Demin (treated)
Turbidity NTU (avg./max/peak)*	3.8 / 7 /	2/5/ 10			< 1
TSS (ppm) (avg./max/peak)*	8 / 22 / 45	7 peak			< 1
Conductivity (µS)	747			< 0.1	0.05 ppb
TDS (ppm)	780				
Silica (mg/l as SiO <sub>2</sub> )	7.2			< 10 ppb	3.1
Sodium (mg/l as ion)	89			< 10 ppb	0.4 ppb
TOC (ppm)	5.7			< 100 ppb	35/48 ppb
Chloride (mg/l as ion)	144			< 10 ppb	0.003 ppb
Sulfate (mg/l as ion)	38			< 10 ppb	< 0.005 ppb
DOC (ppm)	5.0				
CA Title 22 Sec. 60301.230 (a) 1 & (b)			Yes		
*Maximum allowable $\leq$ 5% of 24 hour period. Peak not to be exceeded at any time.					



# Water Impact Index

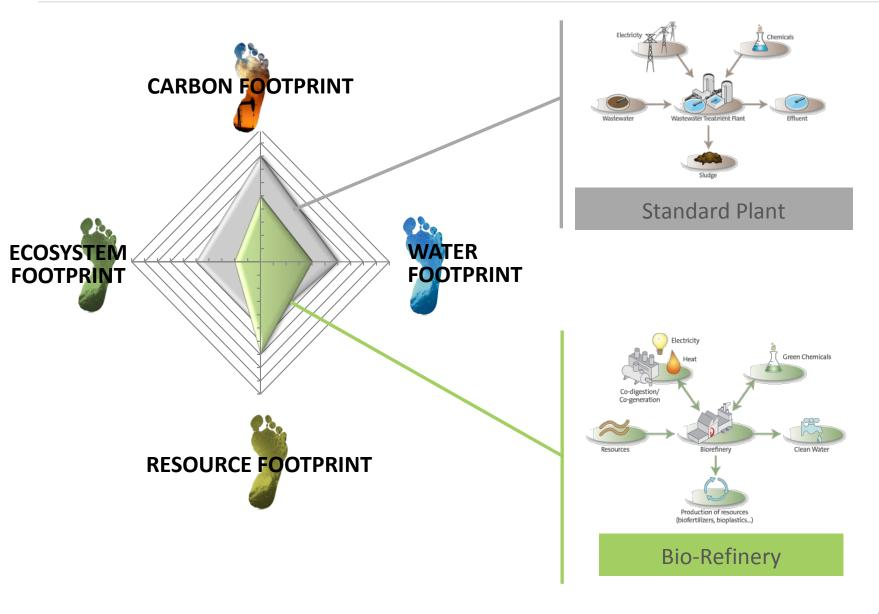
- True Cost of Water
- WIIX
- Case Example



### Journey Towards Sustainable Growth



# The Environmental Footprint *"a decision-making tool for sustainability"*



# Veolia Environnement's Vision

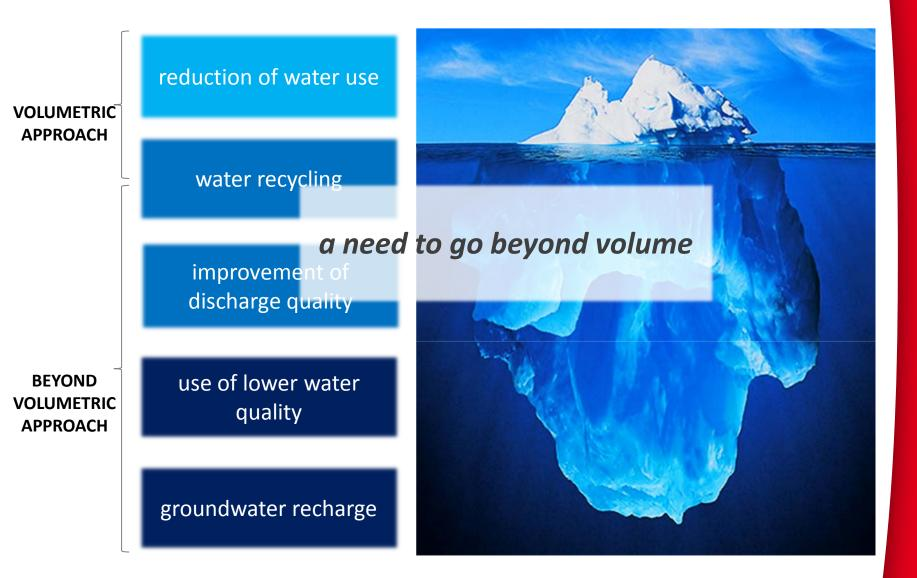
Become "the benchmark for sustainable growth" Antoine FREROT

Three main challenges :

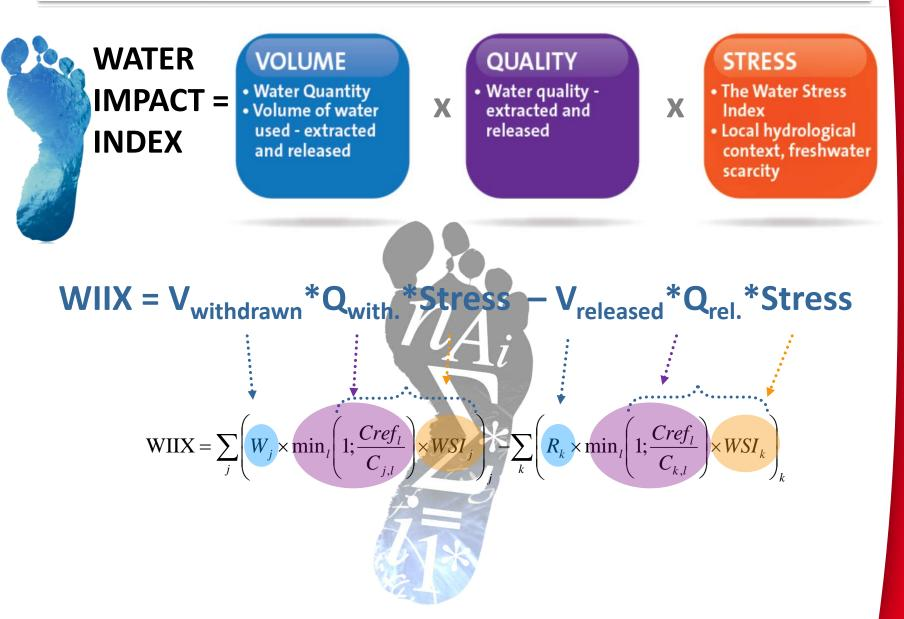
- -> Decarbonate (Reduce CO<sub>2</sub> Emissions)
- -> Dehydrate (Reduce Water Impact Index)
- -> Dematerialize (Reduce Resource Consumption)

Fills a critical need by defining the standards used to measure and make decisions  $( \mathbf{f} )$ 

# Simple volumetric approaches are sometimes limited; do not provide a holistic view



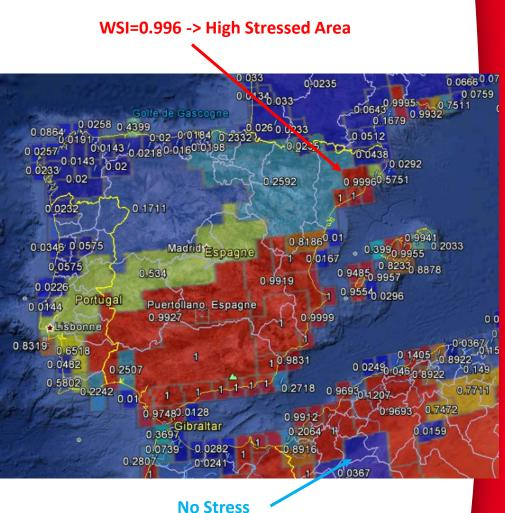
# Water Impact Index Formula



# Water Stress Index

- The WSI takes into account:
  - Water Usage
  - Availability
  - Stored Water (water in stock)
- An independent index
  - Created by Pfister (Zürich) in (2009)



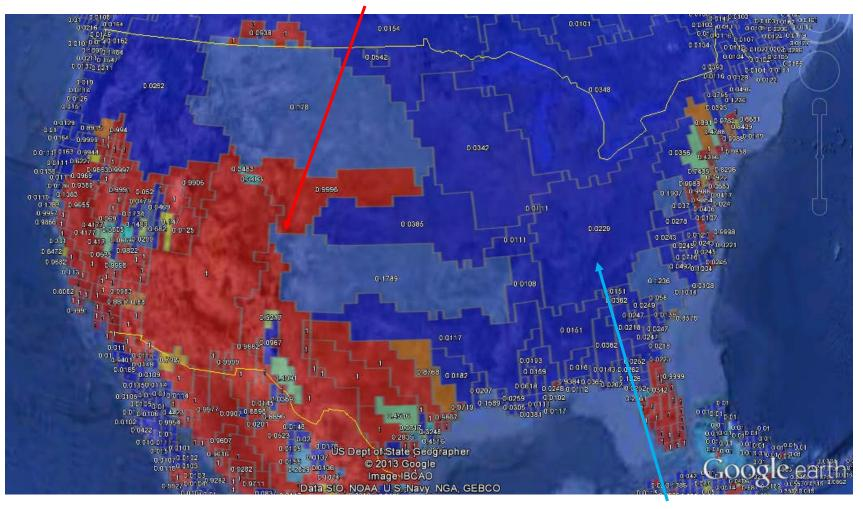


Available on Google Earth after downloading the link below http://www.ifu.ethz.ch/staff/stpfiste/Impact\_factors\_LCA\_pfister\_et\_al.kmz

### Water Stress Index

#### 0 < WSI < 1

#### **High Stress**



#### **No Stress**

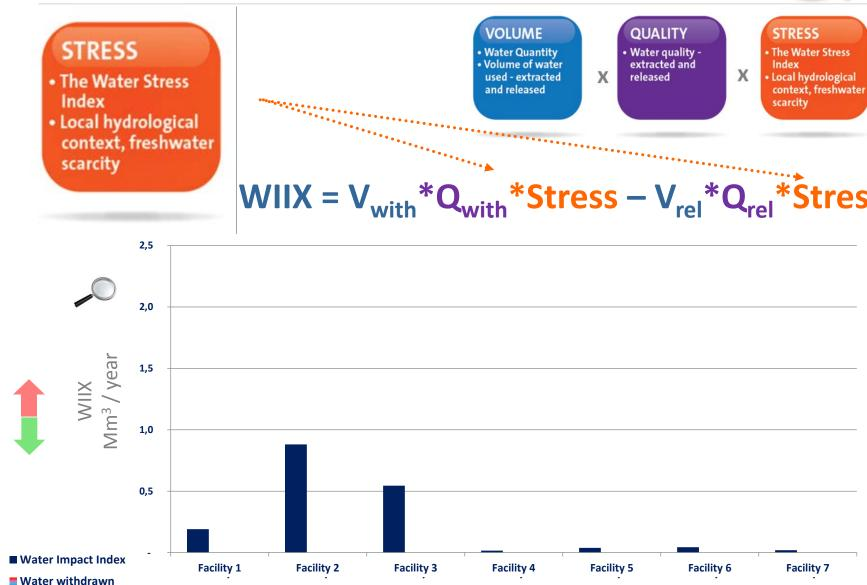
Available on Google Earth after downloading the link below http://www.ifu.ethz.ch/staff/stpfiste/Impact\_factors\_LCA\_pfister\_et\_al.kmz

### What about the calculations? 4<sup>th</sup> step , Water stress



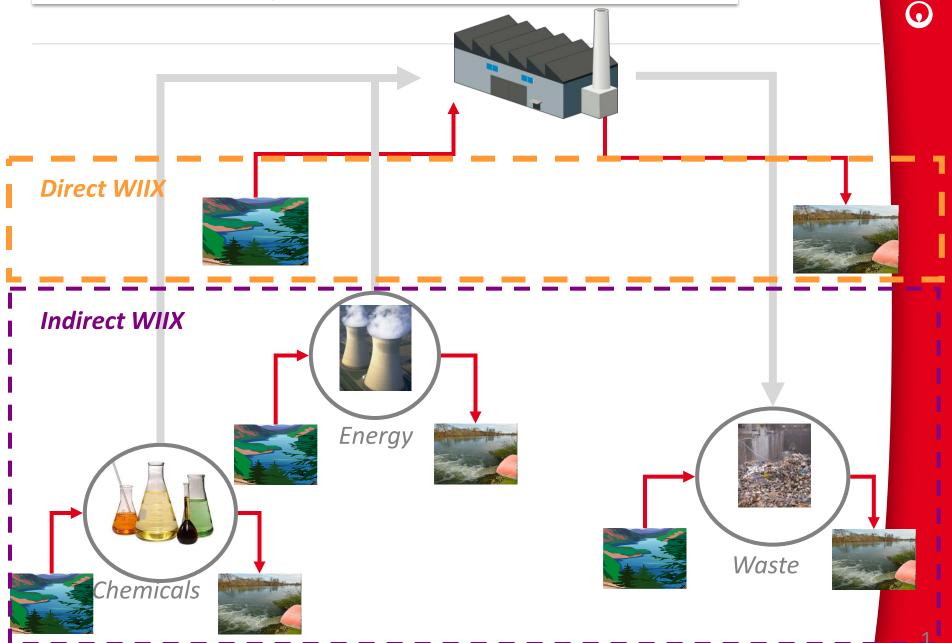
ess


 $\bigcirc$ 



Water released

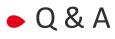
# The Water Impact (WIIX) Frameworks





# Close

### Summary





# Conclusion



- Can be used to drive sustainable growth
- Knowledge, integration, and technologies can be used to maximize the value of incorporating REUSE
- Investment in these technologies and a strong commitment to water reuse will:
  - Provide for the conservation of local fresh water resources
  - Protect the client's assets, performance and capital investment

This approach and mindset not only for *sustainable water management*, but also for *environmental* 

# Conclusion

### REUSE

 The culmination of what we learned from across industry sectors and engineering disciplines covering municipal and industrial

## Paradigm Shift

- From Water as a waste >>> Waste Water as a resource
- Not Easy, Not Quick, Not Free, Not "Not Needed"
- Believe it, Embrace it, Promote it

# NO REUSE?

 $( \mathbf{r} )$ 

# Questions, Discussion & Follow-Up



 $\bigcirc$ 

937.238.3965 larry.gurnari@veoliawater.com